Response to Request for Proposals

PARK AND RIDE LOT AT I-66/ROUTE 15 INTERCHANGE (IN THE NORTHEAST QUADRANT)

Town of Haymarket and Prince William County, Virginia

State Project No.: Federal Project No.: STP-5A01(767) Contract ID Nmber: C00109486DB99

OLD CAROLINA RD NEXT SIGNAL

PR15-076-236

LETTER OF SUBMITTAL

SUBMITTED BY:



IN ASSOCIATION WITH:

Dewberry[•]

Attachment 4.0.1.1 - Letter of Submittal Checklist

ATTACHMENT 4.0.1.1

Park and Ride Lot at I-66/Route 15 Interchange

LETTER OF SUBMITTAL CHECKLIST AND CONTENTS

Offerors shall furnish a copy of this Letter of Submittal Checklist, with the page references added, with the Letter of Submittal.

Letter of Submittal Component	Form (if any)	RFP Part 1 Cross Reference	Page Reference	
Letter of Submittal Checklist and Contents	Attachment 4.0.1.1	Section 4.0.1.1	1-2	
Acknowledgement of RFP, Revisions, and/or Addenda	Attachment 3.4 (Form C-78-RFP)	Sections 3.4; 4.0.1.1	3	
Letter of Submittal	NA	Sections 4.1	4-5	
Letter of Submittal on Offeror's letterhead	NA	Section 4.1.1	4	
Offeror's full legal name and address	NA	Section 4.1.1	4	
Authorized representative's original signature	NA	Section 4.1.1	5	
Declaration of intent	NA	Section 4.1.2	4	
120 day declaration	NA	Section 4.1.3	4	
Point of Contact information	NA	Section 4.1.4	4	
Principal Officer information	NA	Section 4.1.5	4	
Offeror's Corporate Structure	NA	Section 4.1.6	4	
Full Legal Name of Lead Contractor, Lead Designer, and QAM	NA	Section 4.1.7	4	
Offeror's VDOT prequalification information	NA	Section 4.1.8	5	
DBE statement confirming Offeror is committed to achieving the required DBE goal	NA	Section 4.1.9	5	
Interim Milestone and Final Completion Date(s)	NA	Section 4.1.10	5	

ATTACHMENT 4.0.1.1

Park and Ride Lot at I-66/Route 15 Interchange

LETTER OF SUBMITTAL CHECKLIST AND CONTENTS

Letter of Submittal Component	Form (if any)	RFP Part 1 Cross Reference	Page Reference 6-30	
Attachments to the Letter of Submittal	NA	Section 4.2		
Affiliated and/ or Subsidiary Companies	Attachment 4.2.1	Section 4.2.1	6	
Certification Regarding Debarment Forms	Attachment 4.2.2(a)	Section 4.2.2	7-9	
Offeror's VDOT pregualification information	Attachment 4.2.2(b)	Section 4.2.3	10	
Evidence of obtaining bonding	NA	Section 4.2.4	11-13	
Full size copies of DPOR licenses and SCC registrations	NA	Section 4.2.5	14	
SCC registration information - businesses	Attachment 4.2.5	Section 4.2.5.1	15-17	
DPOR registration information - businesses	Attachment 4.2.5	Section 4.2.5.2	18-22	
Lead Contractor Work History Form	Attachment 4.2.6(a)	Section 4.2.6	23-25	
Lead Designer Work History Form	Attachment 4.2.6(b)	Section 4.2.6	26-28	
Conceptual Roadway Plans	NA	Section 4.2.7	29-30	

3.4 - Form C-78

Form C-78-RFP

ATTACHMENT 3.4

COMMONWEALTH OF VIRGINIA DEPARTMENT OF TRANSPORTATION

 RFP NO.
 C00109486DB99

 PROJECT NO.:
 PR15-076-236, P101, R201, C501

ACKNOWLEDGEMENT OF RFP, REVISION AND/OR ADDENDA

Acknowledgement shall be made of receipt of the Request for Proposals (RFP) and/or any and all revisions and/or addenda pertaining to the above designated project which are issued by the Department prior to the Letter of Submittal submission date shown herein. Failure to include this acknowledgement in the Letter of Submittal may result in the rejection of your proposal.

By signing this Attachment 3.4, the Offeror acknowledges receipt of the RFP and/or following revisions and/or addenda to the RFP for the above designated project which were issued under cover letter(s) of the date(s) shown hereon:

	1. Cover letter of (Date) (Date)	, 2017
	2. Cover letter of RFP Addendum No. 1 – (Date)	- August 8, 2017
Ĭ	3. Cover letter of <u>RFP Addendum No. 2 – (Date)</u>	August 17, 2017
	SIGNATURE	9/8/17 DATE
Danie	el E. Clymore PRINTED NAME	Vice President

4.1 - Letter of Submittal



September 8, 2017

Ms. Sudha Mudgade, PE, PMP Alternative Project Delivery Division Virginia Department of Transportation 1401 East Broad Street Annex Building, 8Th Floor Richmond, Virginia 23219

RE: Park and Ride Lot at I-66/Route 15 Interchange Town of Haymarket and Prince William County, Virginia Contract ID Number: C00109486DB99 4.1 Letter of Submittal

Dear Ms. Mudgade:

Shirley Contracting Company, LLC (Shirley), as the Offeror, is pleased to submit to the Virginia Department of Transportation (VDOT) our response to your Request for Proposals (RFP) for the project referenced above. With Dewberry as our Lead Designer, Shirley offers VDOT an experienced Team with a proven track record of delivering design-build projects on time, under budget and with a partnering approach. As an example of our experience and our history of us working together as a team, Shirley and Dewberry have been awarded over 38 design-build projects totaling more than \$3.2 billion.

4.1.2. Offeror's Intent: Should VDOT select Shirley for award of the Park and Ride Lot at I-66/Route 15 Interchange Project, Shirley will enter into a contract with VDOT for the Project in accordance with the terms of the RFP.

4.1.3 Declaration: The offer represented by our Proposal will remain in full force and effect for one hundred twenty (120) days from this Letter of Submittal and Attachments is actually submitted to VDOT.

4.1.4 Our Point of Contact is:

Mr. Garry A. Palleschi, Vice President 8435 Backlick Road, Lorton, Virginia 22079 (P) 703-550-3579 (F) 703-550-9346 gpalleschi@shirleycontracting.com

4.1.5 Our Principal Officer is:

Mr. Michael E. Post, President/CEO/Manager 8435 Backlick Road, Lorton, Virginia 22079 (P) 703-550-8100

4.1.6 Offeror's Structure: Shirley Contracting Company, LLC, a limited liability company, will be the legal entity, will have financial responsibility for the Project and will have joint and several liability for the performance of the work. There are no liability limitations. Our bonding approach will be to provide performance and payment bonds for the total contract value and time period.

4.1.7 Firm Identification: The Lead Contractor for the Project will be Shirley Contracting Company, LLC, the Lead Designer will be Dewberry Consultants LLC, and the Quality Assurance Firm will be Quinn Consulting Services, Inc.

4.1.8 Prequalification Information: Shirley Contracting Company, LLC's prequalification number is S018 and our prequalification status is "active". Evidence indicating that Shirley is currently prequalified is included in the Attachment to this Letter of Submittal.

4.1.9 DBE Participation Goal: Shirley commits that we will achieve a 16% DBE participation goal for the entire value of the contract.

4.1.10 Interim Milestone Date: 12/11/18 Final Completion Date: 3/26/19

Thank you for the opportunity to submit our Letter of Submittal. We look forward to your favorable review.

Sincerely,

Daniel E. Clymore Vice President Shirley Contracting Company, LLC

4.2 - Attachments to the Letter of Submittal

Attachment 4.2.1 - Affiliated/Subsidiary Companies

ATTACHMENT 4.2.1

State Project No. PR15-076-236

Affiliated and Subsidiary Companies of the Offeror

Offerors shall complete the table and include the addresses of affiliates or subsidiary companies as applicable. By completing this table, Offerors certify that all affiliated and subsidiary companies of the Offeror are listed.

☐ The Offeror does not have any affiliated or subsidiary companies.
 ☑ Affiliated and/ or subsidiary companies of the Offeror are listed below.

Relationship with Offeror (Affiliate or Subsidiary)	Full Legal Name	Address
Subsidiary	Shirley Design/Build, LLC	8435 Backlick Road, Lorton, Va. 22079
Affiliate	Clark Construction Group, LLC	7500 Old Georgetown Road, Bethesda, MD 20184
Affiliate	Metro Earthworks	8435 Backlick Road, Lorton, Va. 22079
Subsidiary	Route 28 Corridor Improvements, LLC	8435 Backlick Road, Lorton, Va. 22079
Affiliate	Capital Rail Constructors, a JV	7500 Old Georgetown Road, Bethesda, MD 20184

Attachment 4.2.2(a)(b) - Debarment Forms

<u>ATTACHMENT 4.2.2(a)</u> <u>CERTIFICATION REGARDING DEBARMENT</u> <u>PRIMARY COVERED TRANSACTIONS</u>

Project No.: PR15-076-236

1) The prospective primary participant certifies to the best of its knowledge and belief, that it and its principals:

a) Are not presently debarred, suspended, proposed for debarment, declared ineligible, or voluntarily excluded from covered transactions by any Federal department or agency.

b) Have not within a three-year period preceding this proposal been convicted of or had a civil judgment rendered against them for commission of fraud or a criminal offense in connection with obtaining, attempting to obtain, or performing a public (Federal, State or local) transaction or contract under a public transaction; and have not been convicted of any violations of Federal or State antitrust statutes or commission of embezzlement, theft, forgery, bribery, falsification, or destruction of records, making false statements, or receiving stolen property;

c) Are not presently indicted for or otherwise criminally or civilly charged by a governmental entity (Federal, State or local) with commission of any of the offenses enumerated in paragraph 1) b) of this certification; and

d) Have not within a three-year period preceding this application/proposal had one or more public transactions (Federal, State or local) terminated for cause or default.

2) Where the prospective primary participant is unable to certify to any of the statements in this certification, such prospective participant shall attach an explanation to this proposal.

The undersigned makes the foregoing statements to be filed with the proposal submitted on behalf of the Offeror for contracts to be let by the Commonwealth Transportation Board.

9/8/17 Vice President Signature Title Date

Shirley Contracting Company, LLC Name of Firm

ATTACHMENT 4.2.2(b) **CERTIFICATION REGARDING DEBARMENT** LOWER TIER COVERED TRANSACTIONS

Project No.: PR15-076-236

1) The prospective lower tier participant certifies, by submission of this proposal, that neither it nor its principals is presently debarred, suspended, proposed for debarment, declared ineligible, or voluntarily excluded from participation in this transaction by any Federal department or agency.

2) Where the prospective lower tier participant is unable to certify to any of the statements in this certification, such prospective participant shall attach an explanation to this proposal.

The undersigned makes the foregoing statements to be filed with the proposal submitted on behalf of the Offeror for contracts to be let by the Commonwealth Transportation Board.

Multants LLC Signature Date

ATTACHMENT 4.2.2(b) CERTIFICATION REGARDING DEBARMENT LOWER TIER COVERED TRANSACTIONS

Project No.: PR15-076-236

1) The prospective lower tier participant certifies, by submission of this proposal, that neither it nor its principals is presently debarred, suspended, proposed for debarment, declared ineligible, or voluntarily excluded from participation in this transaction by any Federal department or agency.

2) Where the prospective lower tier participant is unable to certify to any of the statements in this certification, such prospective participant shall attach an explanation to this proposal.

The undersigned makes the foregoing statements to be filed with the proposal submitted on behalf of the Offeror for contracts to be let by the Commonwealth Transportation Board.

7 August 28, 2017 President Date Title ignature

Quinn Consulting Services, Inc. Name of Firm

4.2.3 - VDOT Prequalification Certificate

	Г			
Virginia Dep	artment of Transportation	Date Printed:	09/01/2	017
	Department's List	of Prequalified Vendors ied Levels As Of 9/1/2017 - S -	12:00 / Page	
	S1060 SHEPAUL ENTERPRISES, INC. Prequalified (Currently Inactive) 09/30/2018			
PREQ Addre P. O. BOX 1638 BECKLEY, WV Phone: (304)877 Fax: (304)877-5	3 25802-1638 7-6451	Work Classes (Listed But Not Limited To) 020 - FENCE INSTALLATION 021 - GUARDRAIL INSTALLATION 023 - REINFORCING STEEL PLACEMEN	١T	
Bus. Contact: Email:	HAPUARACHY, SUMITH PETER SH1912BECK@AOL.COM			
	DBE	Information		
DBE Type: DBE Contact:	DMBE N/A			
Vendor ID:	S018			
Vendor Name:	SHIRLEY CONTRACTING COM	PANY, LLC		
Prequal Level: Prequal Exp:	Prequalified 10/31/2017			
PREQ Addre 8435 BACKLIC LORTON, VA 2 Phone: (703)55 Fax: (703)550-7	K RD. 2079-1403 0-8100	Work Classes (Listed But Not Limited To) 002 - GRADING 003 - MAJOR STRUCTURES 007 - MINOR STRUCTURES 045 - UNDERGROUND UTILITIES		
	CLYMORE, DANIEL EDWARD DCLYMORE@SHIRLEYCONTRA	CTING.COM		
	DBE	Information		
DBE Type: DBE Contact:	N/A N/A			

4.2.4 - Surety Letter



One Tower Square Hartford, CT 06183

August 25, 2017

Ms. Sudha Mudgade, P.E., PMP Alternative Project Delivery Division Virginia Department of Transportation 1401 East Broad Street, 8th Floor Richmond, VA 23219

Re: Request for Proposal - Contract ID Number: C00109486DB99 - A Design-Build Project Park and Ride Lot at I-66/Route 15 Interchange (In the Northeast Quadrant) Town of Haymarket and Prince William County, Virginia Estimated Contract Value: \$4.5 million

Dear Ms. Mudgade:

Travelers Casualty and Surety Company of America (A.M. Best Financial Strength Rating A++, Financial Size Category XV) and their co-surety partners, have the privilege of providing surety bonds for Shirley Contracting Company, LLC. The available bonding capacity on individual projects is in excess of \$500,000,000 with an aggregate of \$5,000,000,000.

In our opinion, Shirley is one of the finest, best managed construction firms in the country. Shirley has handled each of its projects in a professional manner and completed all satisfactorily.

As surety for Shirley Contracting Company, LLC, Travelers Casualty and Surety Company of America is capable of obtaining 100% Performance Bond and 100% Labor and Materials Payment Bond in the amount of the anticipated cost of construction, and said bonds will cover the project and any warranty periods as provided for in the Contract Documents on behalf of the Contractor, in the event that such firm be the successful bidder and enter into a contract for this project, subject to acceptable review of the contract documents and bond forms, financing, availability of reinsurance, and Shirley Contracting Company, LLC continuing to satisfy other underwriting considerations at the time the bonds are requested.

This letter is not an assumption of liability and is issued only as a reference request from our client.

Sincerely,

Travelers Casualty and Surety Company of America A.M. Best Rating A++ XM

By: Diana L. Parker, Attorney-in-



POWER OF ATTORNEY

Farmington Casualty Company Fidelity and Guaranty Insurance Company Fidelity and Guaranty Insurance Underwriters, Inc. St. Paul Fire and Marine Insurance Company St. Paul Guardian Insurance Company

St. Paul Mercury Insurance Company **Travelers Casualty and Surety Company** Travelers Casualty and Surety Company of America United States Fidelity and Guaranty Company



TRAVELERS

232261

Certificate No. 007258827

KNOW ALL MEN BY THESE PRESENTS: That Farmington Casualty Company, St. Paul Fire and Marine Insurance Company, St. Paul Guardian Insurance Company, St. Paul Mercury Insurance Company, Travelers Casualty and Surety Company, Travelers Casualty and Surety Company of America, and United States Fidelity and Guaranty Company are corporations duly organized under the laws of the State of Connecticut, that Fidelity and Guaranty Insurance Company is a corporation duly organized under the laws of the State of Iowa, and that Fidelity and Guaranty Insurance Underwriters, Inc., is a corporation duly organized under the laws of the State of Wisconsin (herein collectively called the "Companies"), and that the Companies do hereby make, constitute and appoint

Diana L. Parker, Karen C. Bowling, and Terry D. Reynolds

of the City of <u>Columbia</u> Maryland _, State of_ , their true and lawful Attorney(s)-in-Fact, each in their separate capacity if more than one is named above, to sign, execute, seal and acknowledge any and all bonds, recognizances, conditional undertakings and other writings obligatory in the nature thereof on behalf of the Companies in their business of guaranteeing the fidelity of persons, guaranteeing the performance of contracts and executing or guaranteeing bonds and undertakings required or permitted in any actions or proceedings allowed by law.

8th IN WITNESS WHEREOF, the Companies have caused this instrument to be signed and their corporate seals to be hereto affixed, this _____ day of _____June 2017

> **Farmington Casualty Company** Fidelity and Guaranty Insurance Company Fidelity and Guaranty Insurance Underwriters, Inc. St. Paul Fire and Marine Insurance Company St. Paul Guardian Insurance Company

St. Paul Mercury Insurance Company **Travelers Casualty and Surety Company** Travelers Casualty and Surety Company of America **United States Fidelity and Guaranty Company**

Robert L, Raney, Senior Vice President



State of Connecticut City of Hartford ss.

> 8th _ day of _

2017, before me personally appeared Robert L. Raney, who acknowledged himself to On this the _ be the Senior Vice President of Farmington Casualty Company, Fidelity and Guaranty Insurance Company, Fidelity and Guaranty Insurance Underwriters, Inc., St. Paul Fire and Marine Insurance Company, St. Paul Guardian Insurance Company, St. Paul Mercury Insurance Company, Travelers Casualty and Surety Company, Travelers Casualty and Surety Company of America, and United States Fidelity and Guaranty Company, and that he, as such, being authorized so to do, executed the foregoing instrument for the purposes therein contained by signing on behalf of the corporations by himself as a duly authorized officer.

Bv:

In Witness Whereof, I hereunto set my hand and official seal. My Commission expires the 30th day of June, 2021.

June



aris C. Jetrea

Aarie C. Tetreault, Notary Public

58440-5-16 Printed in U.S.A.

WARNING: THIS POWER OF ATTORNEY IS INVALID WITHOUT THE RED BORDER

This Power of Attorney is granted under and by the authority of the following resolutions adopted by the Boards of Directors of Farmington Casualty Company, Fidelity and Guaranty Insurance Company, Fidelity and Guaranty Insurance Underwriters, Inc., St. Paul Fire and Marine Insurance Company, St. Paul Guardian Insurance Company, St. Paul Mercury Insurance Company, Travelers Casualty and Surety Company, Travelers Casualty and Surety Company of America, and United States Fidelity and Guaranty Company, which resolutions are now in full force and effect, reading as follows:

RESOLVED, that the Chairman, the President, any Vice Chairman, any Executive Vice President, any Senior Vice President, any Vice President, any Second Vice President, the Treasurer, any Assistant Treasurer, the Corporate Secretary or any Assistant Secretary may appoint Attorneys-in-Fact and Agents to act for and on behalf of the Company and may give such appointee such authority as his or her certificate of authority may prescribe to sign with the Company's name and seal with the Company's seal bonds, recognizances, contracts of indemnity, and other writings obligatory in the nature of a bond, recognizance, or conditional undertaking, and any of said officers or the Board of Directors at any time may remove any such appointee and revoke the power given him or her; and it is

FURTHER RESOLVED, that the Chairman, the President, any Vice Chairman, any Executive Vice President, any Senior Vice President or any Vice President may delegate all or any part of the foregoing authority to one or more officers or employees of this Company, provided that each such delegation is in writing and a copy thereof is filed in the office of the Secretary; and it is

FURTHER RESOLVED, that any bond, recognizance, contract of indemnity, or writing obligatory in the nature of a bond, recognizance, or conditional undertaking shall be valid and binding upon the Company when (a) signed by the President, any Vice Chairman, any Executive Vice President, any Senior Vice President or any Vice President, any Second Vice President, the Treasurer, any Assistant Treasurer, the Corporate Secretary or any Assistant Secretary and duly attested and sealed with the Company's seal by a Secretary or Assistant Secretary; or (b) duly executed (under seal, if required) by one or more Attorneys-in-Fact and Agents pursuant to the power prescribed in his or her certificate or their certificates of authority or by one or more Company officers pursuant to a written delegation of authority; and it is

FURTHER RESOLVED, that the signature of each of the following officers: President, any Executive Vice President, any Senior Vice President, any Vice President, any Assistant Vice President, any Secretary, any Assistant Secretary, and the seal of the Company may be affixed by facsimile to any Power of Attorney or to any certificate relating thereto appointing Resident Vice Presidents, Resident Assistant Secretaries or Attorneys-in-Fact for purposes only of executing and attesting bonds and undertakings and other writings obligatory in the nature thereof, and any such Power of Attorney or certificate bearing such facsimile signature or facsimile seal shall be valid and binding upon the Company and any such power so executed and certified by such facsimile signature and facsimile seal shall be valid and binding on the Company in the future with respect to any bond or understanding to which it is attached.

I, Kevin E. Hughes, the undersigned, Assistant Secretary, of Farmington Casualty Company, Fidelity and Guaranty Insurance Company, Fidelity and Guaranty Insurance Underwriters, Inc., St. Paul Fire and Marine Insurance Company, St. Paul Guardian Insurance Company, St. Paul Mercury Insurance Company, Travelers Casualty and Surety Company, Travelers Casualty and Surety Company of America, and United States Fidelity and Guaranty Company do hereby certify that the above and foregoing is a true and correct copy of the Power of Attorney executed by said Companies, which is in full force and effect and has not been revoked.

IN TESTIMONY WHEREOF, I have hereunto set my hand and affixed the seals of said Companies this Ch. day of Apterbus, 20 17















To verify the authenticity of this Power of Attorney, call 1-800-421-3880 or contact us at www.travelersbond.com. Please refer to the Attorney-In-Fact number, the above-named individuals and the details of the bond to which the power is attached.

4.2.5 - SCC Registrations & DPOR Licenses

ATTACHMENT 4.2.5

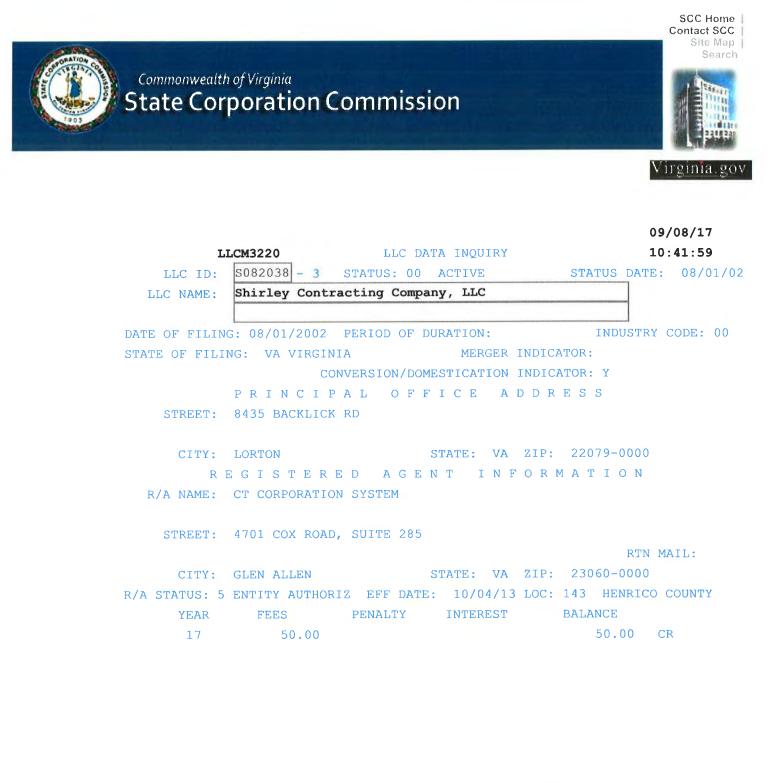
State Project No. PR15-076-236

SCC and DPOR Information

Offerors shall complete the table and include the required state registration and licensure information. By completing this table, Offerors certify that their team complies with the requirements set forth in Section 4.2.5 and that all businesses listed are active and in good standing.

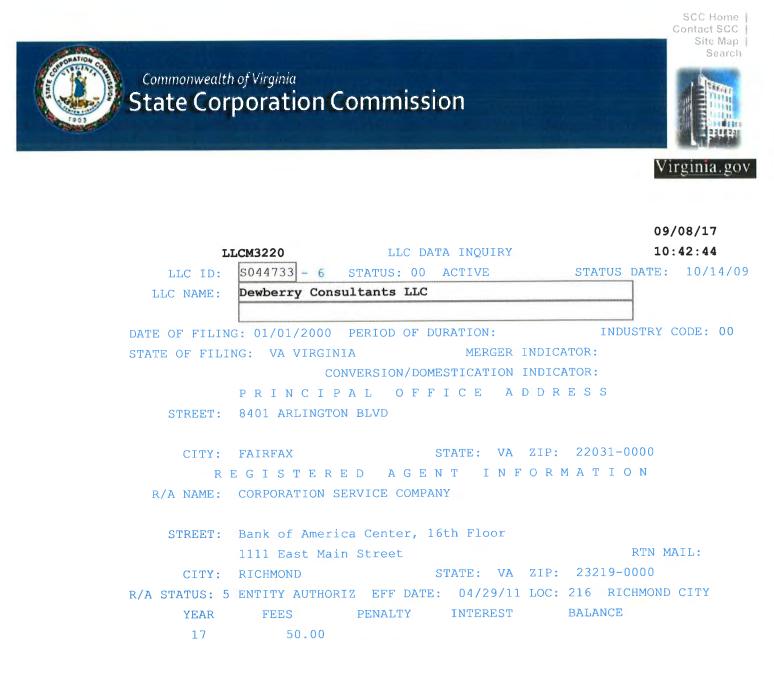
	SCC	& DPOR INFOR	MATION FC	R BUSINESSES (RFP S	ections 4.2.5.1 a	and 4.2.5.2)	
	SCC II	nformation (4.2.5	.1)		DPOR Infe	ormation (4.2.5.2)	
Business Name	SCC Number	SCC Type of Corporation	SCC Status	DPOR Registered Address	DPOR Registration Type	DPOR Registration Number	DPOR Expiration Date
Shirley Contracting Company, LLC	S082038-3	Limited Liability Co.	Active	8435 Backlick Road Lorton, Va. 22079	Class A Contractor	2705071652	October 31, 2018
Dewberry Consultants LLC	S044733-6	Limited Liability Co.	Active	8401 Arlington Blvd. Fairfax, Va. 22031	Business Entity	0407003966	December 31, 2017
Quinn Consulting Services, Inc.	0492551-7	Corporation	Active	14160 Newbrook Drive Suite 220 Chantilly, Va. 20151	Business Entity	0407003733	December 31, 2017

Alert to corporations regarding unsolicited mailings from VIRGINIA COUNCIL FOR CORPORATIONS is available from the Bulletin Archive link of the Clerk's Office website.



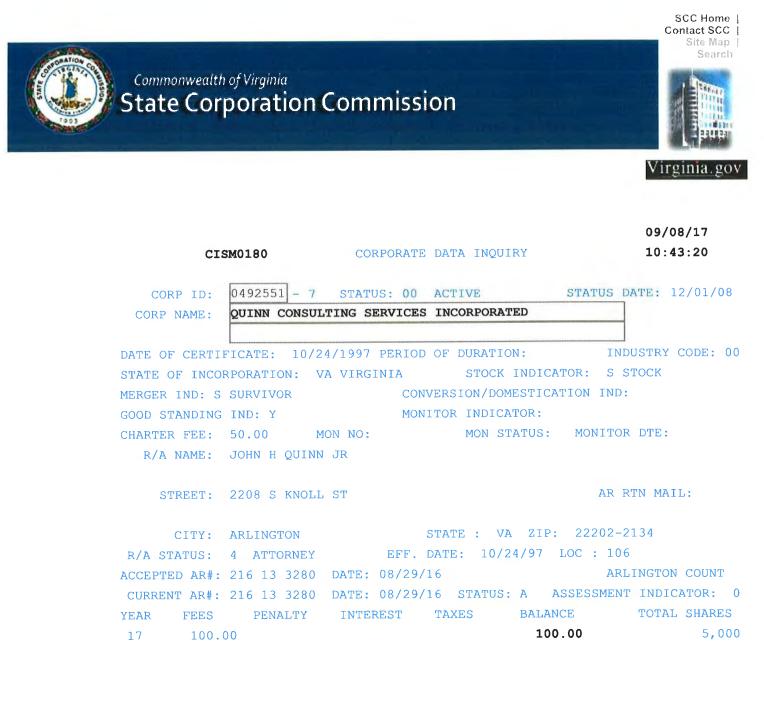
(Screen Id:/LLC_Data_Inquiry)

Alert to corporations regarding unsolicited mailings from VIRGINIA COUNCIL FOR CORPORATIONS is available from the Bulletin Archive link of the Clerk's Office website.



(Screen Id:/LLC_Data_Inquiry)

Alert to corporations regarding unsolicited mailings from VIRGINIA COUNCIL FOR CORPORATIONS is available from the Bulletin Archive link of the Clerk's Office website.



(Screen Id:/Corp_Data_Inquiry)

DPOR License Lookup License Number 2705071652

License Details

SHIRLEY CONTRACTING COMPANY LLC Name License Number 2705071652 License Description Contractor Firm Type LLC - Limited Liability Company Rank¹ Class A Address 8435 BACKLICK ROAD, LORTON, VA 22079 Specialties² Highway / Heavy (H/H) **Initial Certification Date** 2002-10-08 **Expiration Date** 2018-10-31

- 1 Refer to the Statutory Definitions (http://law.lis.virginia.gov/vacode/title54.1/chapter11/section54.1-1100/) for descriptions of the rank or class of license (A, B, or C) that determines the monetary limits on contracts/projects.
- Refer to the Classification Definitions (http://lis.virginia.gov/cgi-bin/legp604.exe?000+reg+18VAC50-22 and Specialty Definitions (http://lis.virginia.gov/cgi-bin/legp604.exe?000+reg+18VAC50-22-30) for detailed definitions of these classifications and specialties.

The data located on this website are not the public records of the Department of Professional and Occupational Regulation (DPOR). All public records are physically located at DPOR's Public Records Section: 9960 Mayland Drive, Suite 400, Richmond, VA 23233. While DPOR works to ensure the accuracy of the data provided online, the data available on these pages are updated routinely but may not be up to date at all times (due to document processing delays, technical maintenance, etc.).

DPOR assumes no liability for any errors, omissions, or inaccuracies in the information provided or for any reliance on data provided online. While DPOR has attempted to ensure that the data contained herein are accurate and reflect the status of its regulants, DPOR makes no warranties, expressed or implied, concerning the accuracy, completeness, reliability, or suitability of this data. If discrepancies or errors are discovered, please inform DPOR so that appropriate action may be taken.

DPOR License Lookup build 1,198 (built 2017-07-13 02:34:41).

DPOR License Lookup License Number 0407003966

License Details

Name	DEWBERRY CONSULTANTS, LLC
License Number	0407003966
License Description	Business Entity Registration
Firm Type	LLC - Limited Liability Company
Rank	Business Entity
Address	8401 ARLINGTON BLVD, FAIRFAX, VA 22031
Initial Certification Date	2000-03-14
Expiration Date	2017-12-31

Related Licenses¹

License Number	License Holder Name	License Type	Relation Type	License Expiry
0401008756	BEIGHT, JAMES LADEN	Architect License	Architecture	2019-08-31
0403001932	ROBINSON, BRYANT L	Land Surveyor License	Land Surveying	2019-01-31
0406001718	CENA, JANICE MARIE	Landscape Architect License	Landscape Architecture	2019-01-31
0402026519	STONE, DONALD EDWARD JR	Professional Engineer License	Engineering	2019-09-30

Showing 1 to 4 of 4 entries

1 The data located on this website are not the public records of the Department of Professional and Occupational Regulation (DPOR). All public records are physically located at DPOR's Public Records Section: 9960 Mayland Drive, Suite 400, Richmond, VA 23233. While DPOR works to ensure the accuracy of the data provided online, the data available on these pages are updated routinely but may not be up to date at all times (due to document processing delays, technical maintenance, etc.).

DPOR assumes no liability for any errors, omissions, or inaccuracies in the information provided or for any reliance on data provided online. While DPOR has attempted to ensure that the data contained herein are accurate and reflect the status of its regulants, DPOR makes no warranties, expressed or implied, concerning the accuracy, completeness, reliability, or suitability of this data. If discrepancies or errors are discovered, please inform the Broker and DPOR so that appropriate action may be taken.

The data located on this website are not the public records of the Department of Professional and Occupational Regulation (DPOR). All public records are physically located at DPOR's Public Records Section: 9960 Mayland Drive, Suite 400, Richmond, VA 23233. While DPOR works to ensure the accuracy of the data provided online, the data available on these pages are updated routinely but may not be up to date at all times (due to document processing delays, technical maintenance, etc.).

DPOR assumes no liability for any errors, omissions, or inaccuracies in the information provided or for any reliance on data provided online. While DPOR has attempted to ensure that the data contained herein are accurate and reflect the status of its regulants, DPOR makes no warranties, expressed or implied, concerning the accuracy, completeness, reliability, or suitability of this data. If discrepancies or errors are discovered, please inform DPOR so that appropriate action may be taken.

DPOR License Lookup build 1,198 (built 2017-07-13 02:34:41).

DPOR License Lookup License Number 0407003733

License Details

Name QUINN CONSULTING SERVICES INCORPORATED License Number 0407003733 License Description **Business Entity Registration** Firm Type Corporation Rank **Business Entity** Address 14160 NEWBROOK DR STE 220, CHANTILLY, VA 20151 Initial Certification Date 1998-03-05 **Expiration Date** 2017-12-31

Related Licenses¹

License	License Holder	License Type	Relation	License
Number	Name		Type	Expiry
0402026380	VICINSKI, JOHN KEVIN	Professional Engineer License	Engineering	2019-08-31

Showing 1 to 1 of 1 entries

1 The data located on this website are not the public records of the Department of Professional and Occupational Regulation (DPOR). All public records are physically located at DPOR's Public Records Section: 9960 Mayland Drive, Suite 400, Richmond, VA 23233. While DPOR works to ensure the accuracy of the data provided online, the data available on these pages are updated routinely but may not be up to date at all times (due to document processing delays, technical maintenance, etc.).

DPOR assumes no liability for any errors, omissions, or inaccuracies in the information provided or for any reliance on data provided online. While DPOR has attempted to ensure that the data contained herein are accurate and reflect the status of its regulants, DPOR makes no warranties, expressed or implied, concerning the accuracy, completeness, reliability, or suitability of this data. If discrepancies or errors are discovered, please inform the Broker and DPOR so that appropriate action may be taken.

The data located on this website are not the public records of the Department of Professional and Occupational Regulation (DPOR). All public records are physically located at DPOR's Public Records Section: 9960 Mayland Drive, Suite 400, Richmond, VA 23233. While DPOR works to ensure the accuracy of the data provided online, the data available on these pages are updated routinely but may not be up to date at all times (due to document processing delays, technical maintenance, etc.).

DPOR assumes no liability for any errors, omissions, or inaccuracies in the information provided or for any reliance on data provided online. While DPOR has attempted to ensure that the data contained herein are accurate and reflect the status of its regulants, DPOR makes no warranties, expressed or implied, concerning the accuracy, completeness, reliability, or suitability of this data. If discrepancies or errors are discovered, please inform DPOR so that appropriate action may be taken. DPOR License Lookup build 1,198 (built 2017-07-13 02:34:41).

4.2.6(a)(b) - Work History Forms

ATTACHMENT 4.2.6(a) LEAD CONTRACTOR - WORK HISTORY FORM (LIMIT 1 PAGE PER PROJECT)

a. Project Name & Location	b. Name of the prime design consulting firm responsible for the overall project design.	c. Contact information of the Client or Owner and their Project Manager who can verify Firm's responsibilities.	d. Contract Completion Date (Original)	e. Contract Completion Date (Actual or Estimated)	f. Contract Value	ue (in thousands) Final or Estimated Contract Value	g. Dollar Value of Work Performed by the Firm identified as the Lead Contractor for this procurement.(in thousands)
Name: Fairfax County Parkway, Phase III Location: Springfield, Virginia	Name: Dewberry Consultants LLC	Name of Client: EFLHD FHWA Project Manager: Robert Morris Phone: 703-404-6302 Email: robert.morris@dot.gov	7/2012	7/2013	\$ 21,910	<pre>\$ 28,135* * Difference due to Owner added scope</pre>	\$ 28,135

h. Narrative describing the Work Performed by the Firm identified as the Lead Contractor for this procurement. If the Offeror chooses to subsidiary company of the Lead Contractor, identify the full legal name of the affiliate or subsidiary and the role they will have on this Project, so the relevancy of that work can be considered accordingly. The Work History Form shall include one singular project. If a project listed includes multiple phases, segments, elements, and/or contracts, the SOQ may be rendered non-responsive. In any case, only the first phase, segments, element, and/or contract listed will be evaluated.



SIMILARITIES TO THE PARK AND RIDE LOT AT I-66 / ROUTE 15 INTERCHANGE

- Design-Build Delivery •
- Roadway Construction & Widening •
- Parking Lot Construction •
- Structures and Bridges •
- **Environmental Permitting**
- Geotechnical Challenges
- MOT Operations
- Quality Assurance & Quality Control
- Utility Relocations
- Public Involvement/Relations •
- Pedestrian Accommodations
- Worked with Lead Designer Dewberry

PROJECT NARRATIVE

*Shirley Design-Build, LLC, with Shirley Contracting Company, LLC as the Lead Contractor and Dewberry Consultants LLC as the Lead Engineer, was selected by the Eastern Federal Lands Highway Division of the Federal Highway Administration (EFLHD FHWA) in September 2009 to design and construct the Fairfax County Parkway Phase III Project.

The project included the modification of the southern half of the Fairfax County Parkway/Franconia Springfield Parkway/Rolling Road Interchange including widening the ramp carrying southbound Fairfax County Parkway to 2-lanes, constructing a loop ramp from southbound Fairfax County Parkway to Rolling Road, and reconstructing and realigning the ramp from northbound Fairfax County Parkway to Franconia Springfield Parkway. The Project also included the complete reconstruction and widening of 0.5-mile of Fairfax County Parkway from Franconia Springfield Parkway to the South, and the realignment of Hooes Road and Rolling Road including a new 2-span 220 foot long bridge over Fairfax County Parkway.

During the proposal preparation phase, our team proposed an alternate design concept that included realignment of the ramps in the south east quadrant of the interchange and their connections to Rolling Road, Hooes Road and Barker's Court. The revised design concept eliminated a five legged intersection and provided an *improved alignment* and higher capacity for the ramp from northbound Fairfax County Parkway to Franconia Springfield Parkway, which carried the highest traffic volumes at the intersection. Other changes to the design concept included modifications to the proposed alignment of Fairfax County Parkway and Rolling Road that resulted in significantly reduced right-of-way impacts to Fort Belvoir. As a result of these changes to the design concept, our team prepared and obtained approval of a revised environmental document. This process required a great deal of public outreach and coordination with permitting agencies, Fairfax County Board of Supervisors, VDOT and FHWA. The revised environmental document was completed during the design phase with no delay to the construction allowing for the completion of all of the original contract scope ahead of the July 2012 original contract completion date.

*Shirley Design-Build, LLC is a subsidiary of Shirley Contracting Company, LLC (100% owned and controlled). Shirley Design-Build, LLC will not have a role on the Park and Ride Lot at I-66/Route 15 3. Interchange design-build project as they are no longer active.

PROJECT SCOPE

- Modification of existing interchange
- Roadway and ramp widening
- New 2-span 220' long bridge over limited access facility
- Environmental mitigation
- 2 SWM Ponds
- 3 New Signals
- 3 Noise Barriers
- Sidewalk and shared use path
- 8 Overhead sign structures
- Lighting
- Extensive landscaping

SHIRLEY'S ROLE

As the Lead Contractor, Shirley was responsible for all aspects of the design and construction of the Project, including environmental permitting, utility relocations, right-of-way acquisitions, public relations and stakeholder coordination, construction, safety, and quality assurance and quality control.

VERIFIABLE EVIDENCE OF GOOD PERFORMANCE

- public informed of the project's status.

1. Our team held a public hearing and met individually with all adjacent home owners associations. The extensive public outreach completed during the design highlighted the intense public interest and set the stage for a detailed public relations effort. We also maintained a project website that provided monthly updates to the schedule, notices, and photos of ongoing construction activities. Additionally, we sent mailings of notices for meetings and traffic detours, and we held regular pardon our dust meetings to keep the

The Project also provided our team with the opportunity to gain experience with the local geology and existing conditions in the area of the Project. During the project, FWHA, VDOT and our team identified a concern with the original design concept that provided a single lane exit to southbound Fairfax County Parkway that then opened to 2-lanes on the ramp. Noting that the traffic volumes are higher for southbound Fairfax County Parkway movement than the Fairfax County Parkway to Franconia Springfield Parkway through movement, the team agreed to modify the final signage and striping to provide a dual lane exit for Fairfax County Parkway. Our Team provided a plan revision that also included some construction modifications to the gores and additional overhead sign structures to accommodate this improved traffic configuration with no delay to the completion of the original contract scope of work. This revised configuration required the construction of two overhead sign structures including new foundations in the median of Fairfax County Parkway within the limits of the Rolling Road/Franconia-Springfield Parkway Interchange Improvements Project that was closely coordinated with the design of the Loop Project to avoid the need to replace the new overhead signs. During the final year of the project, EFLHD FHWA and our team agreed on a change order to design and construct the Saratoga Park and Ride Facility at the Fairfax County Parkway/Barta Road Interchange. The change order extended the contract completion date for only the added scope of work. This scope included construction of a 535 space parking lot, bus loop with shelters, new signal at Barta Road, lighting, new ramp to Fairfax County Parkway, and modification of an existing SWM Pond. Our Team held a public hearing for the Park and Ride Facility and completed the design, environmental

permitting, and construction of facility in just 11 months.

ATTACHMENT 4.2.6(a) LEAD CONTRACTOR - WORK HISTORY FORM (LIMIT 1 PAGE PER PROJECT)

a. Project Name & Location	b. Name of the prime design consulting firm responsible for the overall project design.	c. Contact information of the Client or Owner and their Project Manager who can verify Firm's responsibilities.	d. Contract Completion Date (Original)	e. Contract Completion Date (Actual or Estimated)	f. Contract Va Original Contract Value	lue (in thousands) Final or Estimated Contract Value	g. Dollar Value of Work Performed by the Firm identified as the Lead Contractor for this procurement.(in thousands)
Name: NGA Surface Lot Location: Fort Belvoir, Virginia	Name: Dewberry Consultants LLC	Name of Client/ Owner: Greenway Enterprises for NGA & USACE Project Manager: Steve Taylor Phone: (301) 908 - 2161 Email: staylor@greenwayent.com	11/24/2016	Final Completion and Acceptance February 2017	\$ 3,747	\$ 4,170* *Difference Due to Owner Added Scope	\$0

h. Narrative describing the Work Performed by the Firm identified as the Lead Contractor for this procurement. If the Offeror chooses to subsidiary company of the Lead Contractor, identify the full legal name of the affiliate or subsidiary and the role they will have on this Project, so the relevancy of that work can be considered accordingly. *For a project with multiple phases or multiple contracts, only one phase or one contract will be considered. If additional phases or contracts are shown under the same Work History Form, only the first phase or contract listed will be evaluated.



SIMILARITIES TO THE PARK AND RIDE LOT AT I-66 / ROUTE 15 INTERCHANGE

- Roadway Construction
- Parking Lot Construction
- Utility Installation
- Geotechnical Challenges
- Maintenance of Traffic Operations
- Quality Assurance & Quality Control
- Pedestrian Accommodations
- Worked with Lead Designer Dewberry

PROJECT NARRATIVE

*Metro Earthworks LLC, an affiliate of Shirley Contracting Company, LLC as the Lead Contractor was selected by Greenway Enterprises for National Geospatial-Intelligence Agency & US Army Corps of Engineering in April 2016 to construct the NGA Surface Lot Project. The project included the installation of a temporary access road to gain vehicular access to a new temporary lot. The limits of the temporary lot were stripped of topsoil and graded to proper elevation. Approximately 3,000 tons of 21A was brought in and graded for the base of the temporary parking lot. Bollards and signage were installed to delineate the temporary parking spots. Once traffic was shifted onto the new temporary lot, construction of the permanent surface lot could commence. The permanent asphalt surface lot consisted of 900 spaces and included site excavation and grading, storm sewer installation, stone placement, curb installation, asphalt paving, handrail installation, pavement markings, lighting and signage installation. After the new asphalt lot was open to the public the removal the temporary stone parking lot was completed, which included capping the area with topsoil, and planting trees in the newly established green area.

The project was originally scheduled to start at the beginning of June 2016 and have the final parking lot ready for use by the end of November 2016. Due to multiple design revisions from NGA/USACE and receiving the Letter of Disturbance from the Department of Environmental Quality the project NTP was given three months later. However, NGA did not want the end date of November 24, 2016 to slip, so the project was accelerated. Prior to stone installation in the permanent lot, the field crews ran into several unforeseen undercut situations which threatened to cut into the timely execution of the already accelerated schedule. Thanks to partnering between the Metro and Greenway teams, the issues were resolved in a timely fashion with little to no delay to the schedule. Through utilizing GPS grade control equipment, the grading of the stone was able to be done seamlessly. Once all the stone was in place, the paying of asphalt could commence. As a result of the new and complex pavement design for this particular project, pervious asphalt in the parking bays and impervious asphalt in the travel lanes, Metro and the paving subcontractor had to work in conjunction to make sure the stone was graded properly and the end result of the porous asphalt's structural integrity was not lost. Due to the meticulous planning of the office personnel and flawless execution of the field personnel, the project was completed under budget and the permanent parking lot was opened one week ahead of schedule in November 2016.

PROJECT SCOPE

- Site Survey Control
- **Erosion Control**
- Install 21A for temporary gravel lot
- Earthworks and Grading
- Storm Sewer System
- Site Paving and Concrete
- Pavement Markings and Signage
- Adjust existing monitoring wells
- Remove temporary gravel parking lot after completion of asphalt lot

SHIRLEY'S ROLE

As the Lead Contractor, Metro was responsible for maintaining all the Erosion Control on the project, excavation and gradings, furnishings and installing the underdrain and storm pipe within the new asphalt lot, installation of asphalt paving section including aggregate base. Along with installing curb, sidewalk and concrete stairs.

VERIFIABLE EVIDENCE OF GOOD PERFORMANCE

- temporary lot.

*Metro Earthworks, LLC is an affiliate of Shirley Contracting Company, LLC and is 100% owned and controlled by Shirley. Shirley and Metro Earthworks share resources on projects and Metro Earthworks has relevant project experience in the construction of Park and Ride Lots as evidenced by their experience on the NGA Surface Lot. Metro Earthworks will not have a role in this project.

1. The project provided several issues from the beginning. The largest hurdle was that the end user needed the final parking lot by November 2016 regardless of the start date. The original schedule allowed for seven months of time for construction. However due to the design revisions and issues with permitting on base the job started three months late only allowing four months for construction. Even with the schedule acceleration issue the project was completed on time, without any safety incidents, and had a minimal punch list once the job was handed over.

2. The temporary parking lot was sized to accommodate 205 cars while the final parking lot was being constructed. This lot was used to capacity at least four out of five days during the work week. During that time it was in use there was never any issues with standing water or any other maintenance problems. It should also be noted that during the time it was in use there was never any accidents that were reported in the

The project schedule was accelerated from seven months down to four months for turnover of the final parking lot and had multiple crews working simultaneously to accommodate the schedule. Even with multiple crews working on an accelerated schedule there was only a four-item punch list for the entire project.

ATTACHMENT 4.2.6(a) **LEAD CONTRACTOR - WORK HISTORY FORM** (LIMIT 1 PAGE PER PROJECT)

a. Project Name & Location	b. Name of the prime design	c. Contact information of the Client or Owner and	d. Contract	e. Contract			g. Dollar Value of Work
	consulting firm responsible for the	their Project Manager who can verify Firm's	Completion	Completion	f. Contract V	alue (in thousands)	Performed by the Firm identified
	overall project design.	responsibilities.	Date	Date (Actual or	Original Contract	Final or Estimated	as the Lead Contractor for this
			(Original)	Estimated)	Value	Contract Value	procurement.(in thousands)
Name: Pacific Boulevard	Name: Dewberry Consultants LLC	Name of Client: VDOT				¢10 204*	
Design-Build Project		Project Manager: Christiana Briganti-Dunn, PE				\$19,294*	
		Phone: 703-259-2960	8/2010	8/2010	\$18,977	* Difference due to	\$19,294
Location: Loudoun County,		Email:Christiana.briganti@VDOT.Virginia.gov				Owner added scope	
Virginia						Owner audeu scope	

h. Narrative describing the Work Performed by the Firm identified as the Lead Contractor for this procurement. If the Offeror chooses to submit work completed by an affiliated or subsidiary company of the Lead Contractor, identify the full legal name of the affiliate or subsidiary and the role they will have on this Project, so the relevancy of that work can be considered a single project. If a project listed includes multiple phases, segments, elements, and/or contracts, the SOQ may be rendered non-responsive. In any case, only the first phase, segments, element, and/or contract listed will be evaluated.



SIMILARITIES TO THE PARK AND RIDE LOT AT I-66 / ROUTE 15 INTERCHANGE

- Design-Build
- Roadway Construction
- Coordination with Stakeholders
- Experience of Team Working Together
- **Right-of-Way Acquisition**
- **Environmental Permitting**
- Utility Relocation
- Partnering
- Worked with Lead Designer Dewberry

PROJECT NARRATIVE

In April 2008, the Shirley Design-Build Team was awarded the \$19 million Design-Build Project to design and construct 0.64 miles of 4-lane roadway to complete a critical segment of the Route 28 parallel road network along the west side of Route 28 between Auto World Circle and Severn Way. The project required close coordination with the Northern Virginia Regional Park Authority (NVRPA) to gain approval of the design concept, aesthetics and to minimize impacts to the regional park and W&OD Trail users. Our Team coordinated with NVRPA on design details including the minimum open area of the structure and the light well between bridges to maintain the NVRPA's desirable open feel of the park. An ashlar stone finish was utilized to all of the vertical faces of the MSE walls at both abutments of the trail to achieve the NVRPA's desirable aesthetic appeal. The project was segmented into three areas: south of the W&OD Trail; north of Cabin Branch; and between the two bridge crossings. The only access to the area between the two bridges within rightof-way was by crossing the W&OD Trail or installing an extensive temporary stream crossing of the environmentally sensitive Cabin Branch. To minimize environmental impacts at Cabin Branch and the avoid crossing the W&OD Trail, our Team worked closely with VDOT and Loudoun County to call in available proffered right-of-way and negotiate with property owners to minimize project costs. Our Team also coordinated the relocation of all utilities on the project. This included strategic planning with Dominion Virginia Power to maintain minimum clearance for Pacific Boulevard under the high voltage power transmission lines while also developing bridge construction and erection plans to maintain a safe working distance from these lines during bridge construction and setting beams.

PROJECT SCOPE

- Dual 129' long single span bridges over the W&OD trail
- Two span 239' long bridge over Cabin Branch
- Five foot wide sidewalk along the east side of the roadway
- 10 foot wide trail on the west side of the roadway along with connections to the W&OD Trail
- 24" waterline betterment from Loudoun Water
- Modified design of MSE walls for the W&OD Trail Bridge
- 30" waterline for Loudoun Water
- Construction of sanitary sewer manholes and pipe for a future sanitary sewer line
- Empty conduits for future utilities and signals requested by adjacent property owners.
- 0.64-miles of 4-lane divided roadway

SHIRLEY'S ROLE

Shirley as the Design-Builder and Lead Contractor was responsible for all aspects of the project's construction including roadway, bridge, maintenance of traffic, right-of-way acquisition, utility relocations, safety, public involvement, guality assurance and guality control, coordination with NVRPA, Loudoun County, local residents and businesses. Shirley also handled stakeholder coordination and public outreach, as well as overall project management, and coordination with other on-going projects within the corridor. Shirley was also the primary point of contact with the Owner, created and monitored the Project schedule, supported public outreach efforts, and had primary responsibility for environmental compliance.

VERIFIABLE EVIDENCE OF GOOD PERFORMANCE

- of schedule.
- million dollars.
- 3.
- W&OD Trail Bridges.

1. Shirley coordinated with an adjacent property owner to obtain a right-of-entry agreement to allow construction of a 1300 LF temporary access road from Route 28, which allowed the project to comply with environmental commitments at the W&OD Trail, minimize anticipated environmental impacts at Cabin Branch and enabled the construction Team to advance the construction of the Project ahead

The majority of right-of-way was required from a single property owner which owned 75% of the Project's length. Our Team and VDOT coordinated with the property owner to modify the design to accommodate the property owner's future site plan needs. These plan changes and accommodations for the property owner facilitated the dedication of all proffered and non-proffered right-of-way from the property owner at no cost to VDOT, resulting in a project savings of over \$3

The Shirley Team with Diversified Property Services performing the right-of-way scope were able to obtain negotiated settlement with all of the other property owners on the project further minimizing VDOT right-of-way administration costs that would have been required to settle certificates.

4. Our Team negotiated an arrangement with Dominion Virginia Power to allow Shirley to construct manholes and duct bank for the undergrounding of Dominion's distribution lines under the W&OD Trail Bridges. Dominion provided materials and Shirley constructed the system allowing our Team to minimize the cost and schedule risks and ensured that the relocation was completed and overhead distribution lines removed to avoid delays to erection of the bulb-T beams at the

5. Project was completed and opened to traffic on time.

ATTACHMENT 4.2.6(b) **LEAD DESIGNER - WORK HISTORY FORM** (LIMIT 1 PAGE PER PROJECT)

	b. Name of the prime/ general contractor responsible for overall construction of the project.	c. Contact information of the Client and their Project Manager who can verify Firm's responsibilities.	d. Construction Contract Start Date	e. Construction Contract Completion Date (Actual or Estimated)	f. Contract Value Construction Contract Value (Original)	construction Construction Contract Value (Actual or Estimated)	g. Design Fee for the Work Performed by the Firm identified as the Lead Designer for this procurement.(in thousands)
Name: Fairfax County Parkway – Phase III Design-Build (Single Design Contract) Location: Fairfax County, VA	Name: Shirley Contracting Company, LLC	Name of Client: FHWA Eastern Federal Lands Highway Division (EFLHD) Project Manager: Tim Brown Phone: 703-339-5454 Email: timothy.brown@dot.gov	September 2009	July 2013	\$21,910	\$28,135* *Difference Due to Owner added scope	\$1,968

include only one singular project. Projects with multiple phases, segments, elements, and/or contracts shall not be considered a single project. If a project listed includes multiple phases, segments, elements, and/or contracts shall not be considered a single project. In any case, only the first phase, segment, element, and/or contract listed will be evaluated.



SIMILARITIES TO THE PARK AND RIDE LOT AT I-66 / ROUTE 15 INTERCHANGE

- Design-Build Delivery
- Park and Ride Lot Design
- Field Survey and Base Mapping
- **Environmental Permitting**
- Geotechnical Investigations
- Roadway Design
- Structural and Bridge Design •
- Hydraulic Design
- Traffic Control, TMP, and Signal Design
- **Right-of-Way Plans**
- Pedestrian Accommodations
- Utility Relocation Design
- Quality Assurance/Quality Control
- Construction Engineering & Inspection
- Project Management
- Worked with Lead Contractor Shirley

PROJECT NARRATIVE

In 2009, the Shirley/Dewberry design-build team was awarded the Fairfax County Parkway – Phase III contract. This section of the Parkway, between the Franconia-Springfield Parkway and Rolling Road, represented the final section of the Parkway that required completion to provide a continuous connection between Route 7 to the north and Route 1 to the south. Under contract to Eastern Federal Lands Highway Division (EFLHD), and with close coordination from VDOT, Fairfax County, and the U.S. Army, the project converted the existing Rolling Road into the Fairfax County Parkway. The existing roadway pavement was demolished and reconstructed and additional lanes were added to provide increased capacity and additional connections to the adjacent Franconia-Springfield and Barta Road Interchanges. Hooes Road was reconfigured to accommodate the new interchange ramp movements at Franconia-Springfield Parkway, and a new overpass was completed to maintain local road network access over and around the final section of the Fairfax County Parkway.

Following design of the Phase III improvements but prior to construction completion, VDOT and EFLHD authorized a contract modification for the design and construction of a 535 space Park and Ride lot at the recently completed Barta Road Interchange. This Park and Ride facility (Saratoga Park & Ride) provided conventional parking spaces, motorcycle spaces, bus pick-up, layover areas, Kiss and Ride parking, and pick-up and drop-off areas. Bicycle lockers and bus shelters were provided, and parking lot lighting was designed and installed. Ingress and egress was provided via Barta Road, which required coordination with the on-going interchange construction activities being completed by others, and a slip ramp was constructed to provide direct access to southbound Fairfax County Parkway in order to provided more direct access to I-95.

PROJECT SCOPE

- Field surveys
- Environmental permitting and environmental document re-evaluation
- Traffic and operational analysis and documentation
- Roadway design of principal and local roadway facilities
- Park and Ride lot design
- Structural design (including the Hooes Road bridge over the Parkway)
- Hydraulic and stormwater management design
- Temporary traffic control and transportation management plan development
- Traffic signal design and timing plan development
- Lighting and electrical design
- Utility relocation designs (water, sewer, and overhead utility alignment development)
- Public meeting preparation, attendance, and support
- Sub-consultant oversight and coordination for aerial mapping, geotechnical testing and analysis, and utility designations and test pits

DEWBERRY'S ROLE

As the lead engineer, Dewberry's Fairfax, Virginia office was responsible for all services outlined in the "Project Scope" as well as coordination with sub-consultants and VDOT. In addition to providing all design services. Dewberry completed all field surveys and environmental documentation, including wetland delineations and preparation of permit application packages. During development of plans, and in support of gaining approval of the environmental document re-evaluation, Dewberry prepared presentations and graphics for multiple public hearings, public meetings, and citizen outreach meetings. Dewberry's lead engineering staff attended regular progress meetings with EFLHD, VDOT, and Fairfax County to obtain plan approval, and remained involved during construction by continuing to attend regular coordination meetings and review all submittals, shop drawings, and RFIs necessary for successful completion of the project.

Virtually identical to the Park and Ride Lot at I-66/Route 15 Interchange Project, Dewberry completed all design services for the new Saratoga Park and Ride lot at the Barta Interchange. Dewberry coordinated with Fairfax County for the bus shelter layout and coordinated with VDOT for the parking lot layout, location, and configuration of bus stops and access, and was responsible for all final design details.

VERIFIABLE EVIDENCE OF GOOD PERFORMANCE

- document re-evaluation.

1. Based on good performance of our Team on the Phase III improvements, EFLHD and VDOT increased the contract time and scope to allow for completion of a new Park and Ride lot at the Barta Interchange, located at the southern end of the original project scope. This additional work was completed without additional private property impacts and without further impacts to the local roadway network. Our team held a public hearing for the Park and Ride facility, completed the design, environmental permitting, and construction in just 11 months.

2. Original project scope was completed on-time and under budget, including additional activities necessary to obtain approval of environmental document re-evaluation.

3. During development of preliminary plans prior to award of the design-build contract award, we were notified that public meetings were very contentious and none of the adjacent residences agreed to the preliminary design roadway concept. By realigning the roadway and avoiding clearing adjacent to adjacent properties, and reconfiguring the interchange ramps at the Franconia-Springfield Parkway, our Team provided additional buffers to adjacent residential communities, installed noise barriers without directly impacting individual homeowner properties, and obtained acceptance of all adjacent communities prior to approval of the environmental

<u>ATTACHMENT 4.2.6(b)</u> <u>LEAD DESIGNER - WORK HISTORY FORM</u> (LIMIT 1 PAGE PER PROJECT)

a. Project Name & Location	b. Name of the prime/ general	c. Contact information of the Client and their	d. Construction	e. Construction	f. Contract Va	lue (in thousands)	g. Design Fee for the Work
	contractor responsible for overall	Project Manager who can verify Firm's	Contract Start	Contract	Construction	Construction	Performed by the Firm
	construction of the project.	responsibilities.	Date	Completion	Contract Value	Contract Value	identified as the Lead
				Date (Actual	(Original)	(Actual or	Designer for this
				or Estimated)		Estimated)	procurement.(in thousands)
Name: NGA Surface Lot	Name: Greenway Enterprises, Inc.	Name of Client: National Geospatial-					
Design-Build (Single Design	U I V	Intelligence Agency				\$4,170*	
Contract)		Project Manager: A. R. "Tony" Anderegg, P.E.	8/2016	11/24/2016	\$3,747	*Difference Due to	\$255
,		Phone: (571) 557-3178				Soil Conditions	
Location: Fairfax County, VA		Email: <u>Anthony.R.Anderegg@nga.mil</u>					

h. Narrative describing the Work Performed by the Firm identified as the Lead Designer for this procurement. Include the office location(s) where the design work was performed and whether the firm was the prime designer or a subconsultant. The Work History Form shall include only one singular project. Projects with multiple phases, segments, elements, and/or contracts shall not be considered a single project. If a project listed includes multiple phases, segments, elements, and/or contracts, the Offeror's Proposal may be rendered non-responsive. In any case, only the first phase, segment, element, and/or contract listed will be evaluated.



SIMILARITIES TO THE PARK AND RIDE LOT AT <u>I-66 / ROUTE 15 INTERCHANGE</u>

- Design-Build Delivery
- Field Survey and Base Mapping
- Environmental Permitting
- Geotechnical Investigations
- Park and Ride Lot Design
- Roadway Design
- Structural and Bridge Design
- Hydraulic Design
- Traffic Control, TMP, and Signal Design
- Pedestrian Accommodations
- Utility Relocation Design
- Quality Assurance/Quality Control
- Project Management

PROJECT NARRATIVE

The U.S. Army Corps of Engineers, Baltimore District (CENAB) required design-build) services for the design and construction of a paved surface parking lot to support 900 vehicles. The project provided a parking lot that fulfills the majority of NCE's 979-space shortfall of authorized employee parking spaces and consolidated existing overflow parking areas. By providing a paved, lighted facility with appropriate stormwater management features, the implementation of the proposed project improved the safety of drivers and pedestrians, and minimized environmental impacts from erosion. The proposed project was needed because the existing overflow parking areas were unsuitable for continued use by NCE employees. The unpaved and unlit conditions of the existing lots presented unnecessary hazards to drivers and pedestrians, and the unpaved condition of both lots resulted in environmental impacts that could be otherwise minimized, further necessitating the proposed improvements.

DEWBERRY'S ROLE

As the lead engineer, Dewberry's Fairfax, Virginia office was responsible for all design services outlined in the "Project Scope", coordination with Fort Belvoir, and environmental permitting. In addition to providing all design services, Dewberry completed all field surveys and environmental documentation, including wetland delineations and preparation of permit application packages. Dewberry's lead engineering staff attended regular progress meetings with the NGA and Fort Belvoir to obtain plan approval, and remained involved during construction by continuing to attend regular coordination meetings and review all submittals, shop drawings, and RFIs necessary for successful completion of the project.

VERIFIABLE EVIDENCE OF GOOD PERFORMANCE

As evidence of Dewberry's great work on the project, the client's Project Manager, Mr. Tony Anderegg, provided the following quote on March 31, 2016:

The project included site development, a new asphalt parking lot, pedestrian connections, two pedestrian bridges, storm drainage, site lighting and a temporary 2 acre gravel parking lot for parking during construction. Stormwater management was addressed with the modification of an existing sediment basin to a permanent stormwater management facility and with the use of permeable pavement for all parking spaces to promote stormwater infiltration. Dewberry also provided the design and details for the foundations (abutments) for two pre-fabricated pedestrian bridges which span over the stormwater basin.

PROJECT SCOPE

- Field surveys
- Environmental permitting and environmental document re-evaluation
- Traffic and operational analysis and documentation
- Parking lot design
- Structural design
- Hydraulic and stormwater management design
- Temporary traffic control and transportation management plan development
- Traffic signal design and timing plan development
- Lighting and electrical design
- Utility relocation designs)
- Two bus shelters to accommodate shuttle bus routes

project for the NCE Dewberry is workin Lot project. Dewberry has consi included considerat

Dewberry has consistently provided well-developed engineering solutions that included consideration of cost and schedule implications. Due to the nature of the work (NGA is a tenant agency on an Army base and we use the Army Corps of Engineers as our contracting agent), the projects have had multiple stakeholders with direct involvement and, sometimes, with conflicting interests. Dewberry has demonstrated their ability to understand the concerns of each of the stakeholders and to work collaboratively with them to develop sound solutions.

Currently, Dewberry is working on the NCE Parking Lot project which will provide suitable overflow parking to meet our substantial parking shortage. The completion of this project is a significant workplace issue for our employees and, because of that, it is of great importance to our agency director. From the project's start, I have stressed the importance of achieving the project's completion date. Dewberry has taken that message to heart - their submissions have been prompt even when the government review periods have exceeded their durations.

I have been very pleased with the performance of Dewberry on multiple projects here at the NGA campus and on the larger Fort Belvoir North Area site. Dewberry was involved in the infrastructure design for several projects at Fort Belvoir North Area for NGA's BRAC megaproject; they worked with Kiewit on the design/build project for the NCE Revegetation/Erosion Stabilization project; and, currently, Dewberry is working with Greenway Enterprises on the design/build NCE Parking

ATTACHMENT 4.2.6(b) **LEAD DESIGNER - WORK HISTORY FORM** (LIMIT 1 PAGE PER PROJECT)

a. Project Name & Location	b. Name of the prime/ general contractor responsible for overall construction of the project.	c. Contact information of the Client and their Project Manager who can verify Firm's responsibilities.	d. Construction Contract Start Date	e. Construction Contract Completion Date (Actual or Estimated)	Construction Contract	Value (in thousands) Construction Contract Value (Actual or Estimated)	g. Design Fee for the Work Performed by the Firm identified as the Lead Designer for this procurement.(in thousands)
Name: Route 28 Corridor Improvements Project Location: Loudoun & Fairfax Counties, Virginia	Name: Shirley Contracting Company, LLC	Name of Client: VDOT Northern Virginia District Office Project Manager: Susan Shaw, PE Phone: 703-259-1995 Email: Susan.Shaw@vdot.virginia.gov	May 2017	August 2017 (Estimated – Extended due to added scope)	\$168,964	\$446,699 (Estimated – Increased due to added scope)	

h. Narrative describing the Work Performed by the Firm identified as the Lead Designer for this procurement. Include the office location(s) where the design work was performed and whether the firm was the prime designer or a subconsultant. The Work History Form shall include only one singular project. Projects with multiple phases, segments, elements, and/or contracts shall not be considered a single project. If a project listed includes multiple phases, segments, elements, and/or contracts shall not be considered a single project. In any case, only the first phase, segment, element, and/or contract listed will be evaluated.



SIMILARITIES TO THE PARK AND RIDE LOT AT I-66 / ROUTE 15 INTERCHANGE

- Design-build delivery
- Parking lot design
- Design of an access road between the existing public road and new parking lot
- Multi-agency coordination
- Pedestrian and bicycle access improvements
- Utility relocation designs •
- **Environmental Permitting**
- Temporary traffic control plan development
- Worked with Lead Contractor Shirley

PROJECT NARRATIVE

In 2002, the design-build team of Shirley and Dewberry were awarded the contract for the Route 28 PPTA Improvements project. The initial contract scope included design and construction of six grade separated interchanges on Route 28 (Westfields Boulevard, Air & Space Parkway, McLearen Road, Route 606, Sterling Boulevard, and Waxpool/Church Road. Due to the success of the original six interchanges, the Route 28 Tax District, VDOT, Loudoun County and Fairfax County added the final four interchanges to the contract (Willard Road, Frying Pan Road, Innovation Avenue, and Nokes Boulevard) as well as the widening and reconstruction of Centreville Road, widening and reconstruction of Loudoun County Parkway, and extension of Atlantic Boulevard.

As part of the Route 28/Nokes Boulevard Interchange, a replacement parking lot for the W&OD Trail was required to be constructed due to the closure of access to the existing lot adjacent to Route 28. Based on coordination with the adjacent property owner, a new parking lot location adjacent to the on-going Pacific Boulevard design-build project (also completed by the Shirley-Dewberry Team) was identified. Dewberry completed the design of the new parking lot, including the access road to provide a connection to Pacific Boulevard. The parking increased the parking capacity to 69 spaces, including four horse trailer parking spaces. A shared use path connection was also provided directly to the W&OD Trail.

PROJECT SCOPE

- Field surveys
- Environmental permitting
- Roadway, structural and hydraulic engineering
- Parking lot design for W&OD Trail
- Lighting & electrical design
- In-plan utility relocation designs (water and sewer)
- Traffic signal, signing and marking, and temporary traffic control design
- Sub-consultant oversight and coordination for aerial mapping, geotechnical testing and analysis, and utility designations and test pits
- Public meeting preparation, attendance, and support

DEWBERRY'S ROLE

As the lead engineer, Dewberry's Fairfax, Virginia office was responsible for all services outlined in the "Project Scope" as well as coordination with subconsultants and VDOT. In addition to providing all design services, Dewberry completed all field surveys and environmental documentation, including wetland delineations and preparation of permit application packages. During development of the plans, and in support of gaining approval of the environmental document re-evaluation, Dewberry prepared presentations and graphics for multiple public hearings, public meetings, and citizen outreach meetings. Dewberry's lead engineering staff attended regular progress meetings with EFLHD, VDOT, and Fairfax County to obtain plan approval, and remained involved during construction by continuing to attend regular coordination meetings and review all submittals, shop drawings, and RFIs necessary for successful completion of the project.

Virtually identical to the Park and Ride Lot at I-66/Route 15 Interchange Project, Dewberry completed all design services for the new Saratoga Park & Ride lot at the Barta Interchange. Dewberry coordinated with Fairfax County for the bus shelter layout and coordinated with VDOT for the parking lot layout, location and configuration of bus stops and access, and was responsible for all final design details.

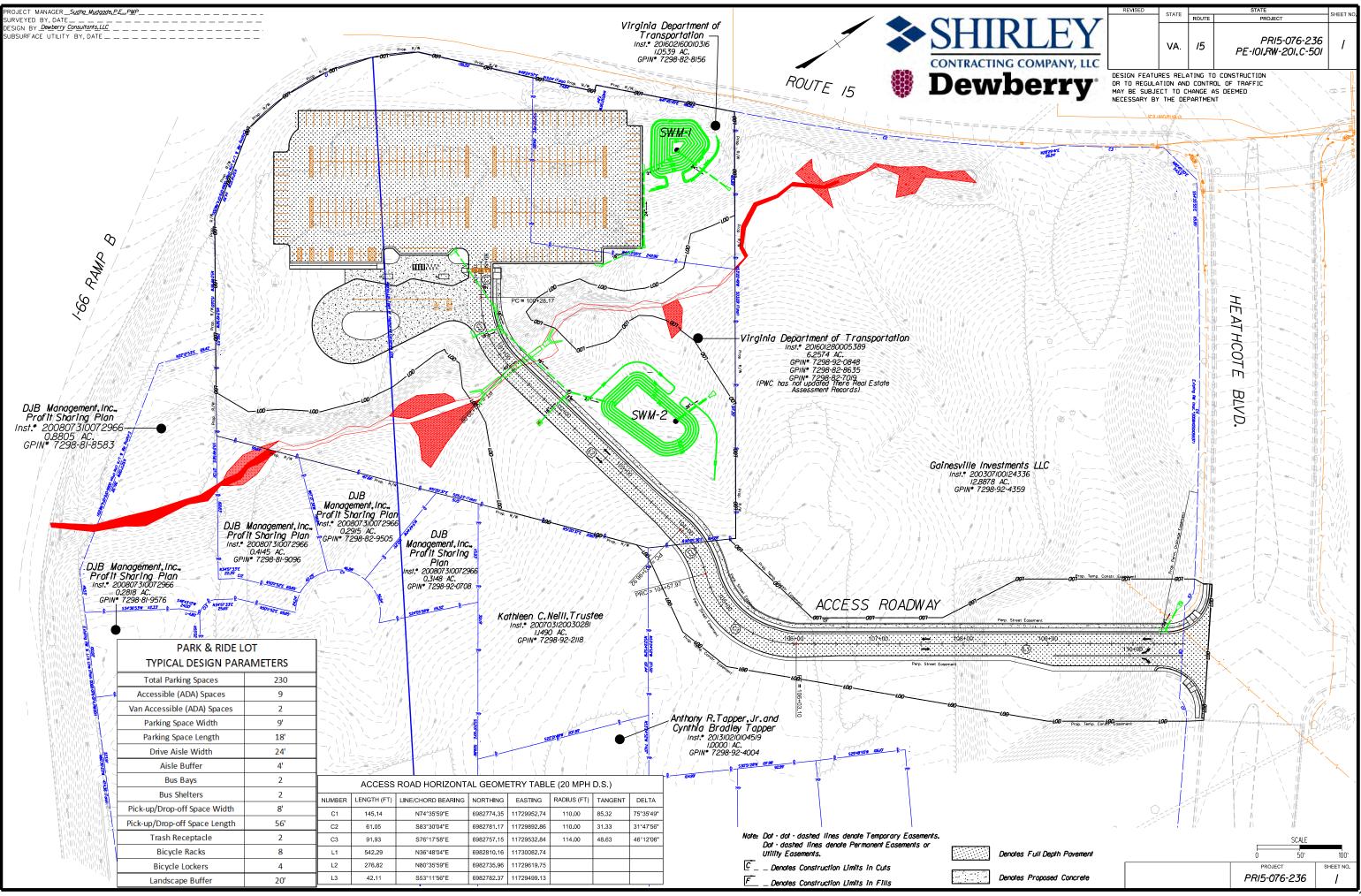
VERIFIABLE EVIDENCE OF GOOD PERFORMANCE

- the existing lot.

1. An optimal layout of the parking lot was developed which nearly doubled the capacity of the parking lot as compared to the existing lot adjacent to Route 28, and incorporated horse trailer parking in recognition of the type of use of

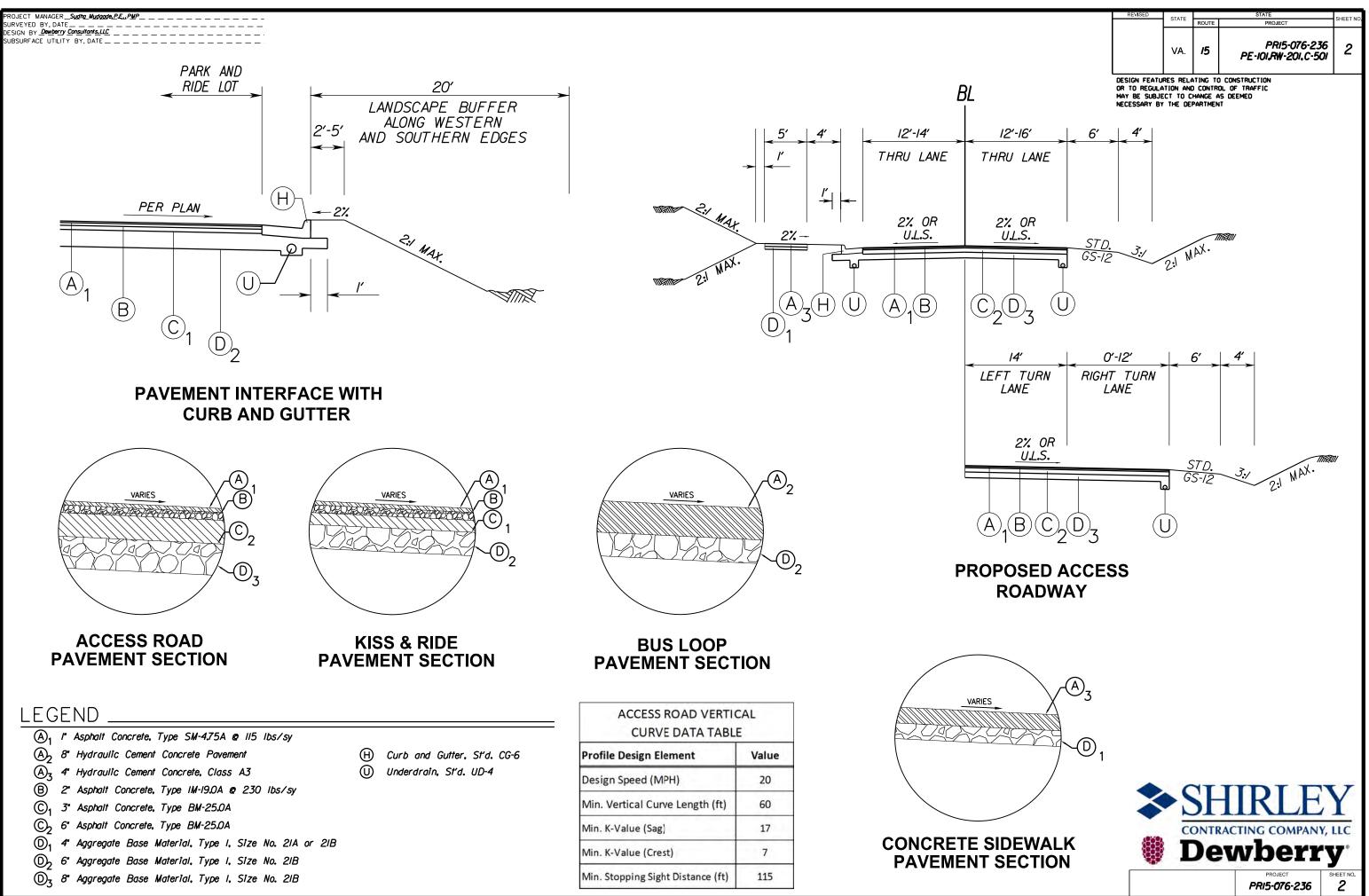
2. Successful completion of each phase of the project led each of the involved agencies to identify additional funding to allow completion of additional work, including all of the interchanges and widening of Route 28 to 8-lanes. 3. Forward thinking to accommodate widening to 8 and 10-lanes on Route 28 without the need to reconstruct either bridges over Route 28 which will reduce future construction costs and avoid impacts to the traveling public.

4.2.7 - Conceptual Roadway Plans









Plotted By: localuse

Response to Request for Proposals

PARK AND RIDE LOT AT I-66/ROUTE 15 INTERCHANGE (IN THE NORTHEAST QUADRANT)

Town of Haymarket and Prince William County, Virginia

State Project No.:PR15-076-236Federal Project No.:STP-5A01(767)Contract ID Nmber:C00109486DB99

PRICE PROPOSAL

OLD CAROLINA RD NEXT SIGNAL

SUBMITTED BY:



IN ASSOCIATION WITH:

Dewberry

D	ESIGN-BUILD PRICE PROPOSAL CHECKLIST
Project Na	ame: Park and Ride Lot at I-66/Route 15 Interchange Contract ID Number: C00109486DB99
Contents o	f Price Proposal:
Y	Cost Breakdown Summary in whole numbers and the Proposal Price, in both numbers and words (Attachment 4.3.1)
V	Price Adjustment Information and Forms for Fuel and Asphalt, including identification of pay items and associated quantities eligible for adjustment (Part 3, Section 6.3, Attachments 6.3)
I	Proposal Guaranty (C-24) required by Section 102.07 of Part 5, Division I Amendments to the Standard Specifications
U	Sworn Statement Forms (C-104, C-105, Attachments 4.3.4(a) and 4.3.4(b))
L.	CD-ROM containing the entire Price Proposal in a single cohesiv Adobe PDF file

4.3.1 - Cost Breakdown Summary

ATTACHMENT 4.3.1

PRICE PROPOSAL FORM

4.3.1 Offeror shall specify the pricing information for the items below, the dollars amount shall be in whole numbers:

Price Proposal Cost Breakdown Summary;

Design Services, LS

Construction Services (exclude QA/QC), LS

Quality Assurance (QA) (Construction), LS

Quality Control (QC) (Construction), LS

\$ 765,000,00 \$ 3,911,01500 \$ 200,000,00 \$ 190,000.00

Proposal Price; (Specify the Total Lump Sum price in both numbers and words, this price shall **equal** to the total sum of the items listed above)

Lump Sum (LS): <u>Five</u>	Million	SIXTY SIX 7	HOUSAND AND
FIFTEEN Dollars		00/100	(\$5,066,015 9

Signature:	Date: Date: 9/8/17
Design-Builder:	Shirley Contracting Company, LLC
Vendor No.:	S018

4.3.2 - Adjustments to Asphalt and Fuel Prices

Request for Proposals Part 3 Lump Sum Agreement July 7, 2017

EXHIBIT 6.3(a) ADJUSTMENT FOR ASPHALT

SPECIAL PROVISION FOR ASPHALT MATERIAL PRICE ADJUSTMENT for DESIGN-BUILD PROJECTS

July 6, 2017

All asphalt material listed in the attached "Master Listing of Asphalt Material Items Eligible for Price Adjustment" will be adjusted in accordance with the provisions as set forth herein. Other items will not be adjusted, except as otherwise specified in the contract. Any item added through a Work Order which contains Asphalt Material will not be subject to Price Adjustment unless specifically designated in the Work Order to be subject to Price Adjustment.

Each month, the Department will publish an average state-wide PG 64S-22 f.o.b. price per ton and an average PG 64E-22 f.o.b. price per ton developed from the average terminal prices provided to the Department from suppliers of asphalt cement to contractors doing work in Virginia. The Department will collect terminal prices from approximately 12 terminals each month. These prices will be received once each month from suppliers on or about the last weekday of the month. The high and low prices will be eliminated and the remaining values averaged to establish the average statewide price for the following month. That monthly state-wide average price will be posted on the Scheduling and Contracts Division website on or about the first weekday of the following month. In the event the average prices were to change 10 percent or more of the Base Index during the middle of the month, the Design Builder can submit a letter to the Department and the supplier that provides evidence of the difference in price. Upon receipt of the letter consideration will be given to extend additional adjustments as deemed necessary.

This monthly statewide average price will be the <u>Base Index</u> for all contracts on which Price Proposals are received during the calendar month of its posting and will be the Current Index for all asphalt placed during the calendar month of its posting. In the event an index changes radically from the apparent trend, as determined by the Engineer, the Department may establish an index which is determined to best reflect the trend.

The amount of adjustment applied will be based on the difference between the Price Proposal/Contract Base Index and the Current Index for the applicable calendar month during which the work is performed. Calculations must be done for each type of Asphalt Material put in place each month, whether the Current Index is higher or lower than the Base Index. The calculation for the adjustment shall be shown as follows:

A = Q x %AC x IC

Where: A = Asphalt Adjustment Dollar Amount

Q = Quantity of Asphalt Material put in place during the month

%AC = % of Asphalt Cement in the Asphalt Material as specified in the Job Mix Formula

IC = Numeric Dollar Difference, either positive or negative, between the Base Index and Current Index

Example Calculation for Negative Price Adjustment (Credit back to VDOT): 7,500 Tons of SM-12.5A put in place during the month (Q), Job Mix is 6.1% Asphalt Cement for SM-12.5A (%AC), Base Index for the Contract is \$515/Ton, Current Index is \$500/Ton, Difference of - \$15.00/Ton (IC)

7,500 Tons SM-12.5A x 6.1% x - \$15.00/Ton = - \$6,862.50 Adjustment Amount

Example Calculation for Positive Price Adjustment (Paid to the Design-Builder):

10,000 Tons of BM-25.0A put in place during the month (Q), Job Mix is 5.2% Asphalt Cement for BM-25.0A (%AC), Base Index for the Contract is \$515/Ton, Current Index is \$560/Ton, Difference of + \$45.00/Ton (IC)

10,000 Tons BM-25.0A x 5.2% x \$45.00/Ton = + \$23,400.00 Adjustment Amount

Request for Proposals Part 3 Lump Sum Agreement July 7, 2017

Adjustment of any asphalt material item designated as a price adjustment item which does not contain PG 64-22, except PG 76-22 or PG 70-28, will be based on the indexes for PG 64-22. The quantity of asphalt cement for asphalt concrete pavement to which adjustment will be applied will be the quantity based on the percent of asphalt cement shown on the appropriate approved job mix formula.

The quantity of asphalt emulsion for surface treatments to which adjustment will be applied will be the quantity based on 65 percent residual asphalt.

Price adjustment will be shown as a separate entry on the monthly application of payment for work packages completed; however, such adjustment will not be included in the total cost of the work for progress determination or for extension of contract time. Items the Design-Builder claims in its application of payment for asphalt adjustments must include supporting calculations certified by the Quality Assurance Manager (QAM). These calculations must be completed relative to the calendar month under which the work was performed and shall be submitted for either positive or negative adjustment.

Any apparent attempt to unbalance bids in favor of items subject to price adjustment or failure to submit required cost and price data as noted hereinbefore may result in rejection of items for asphalt adjustment.

VIRGINIA DEPARTMENT OF TRANSPORTATION MASTER LISTING OF ASPHALT MATERIAL ITEMS ELIGIBLE FOR PRICE ADJUSTMENT (10-27-09)

ITEM	DESCRIPTION	UNITS	SPECIFICATION
10062	Asphalt-Stab. Open-Graded Material	Ton	313
10416	Liquid Asphalt	Gal	311 312
10420	Blotted Seal Coat Ty. B	Sy	ATTD
10422	Blotted Seal Coat Ty. C	Sy	ATTD
10423	Blotted Seal Coat Ty. C-1	Sy	ATTD
10424	Blotted Seal Coat Ty. D	Sy	ATTD
10598	Ns Asphalt Concrete	Ton	315
10606	Asphalt Concrete Ty. SM-9.5	Ton	315
10607	Asphalt Concrete Ty. SM-12.5A	Ton	315
10608	Asphalt Concrete Ty. SM-12.5D	Ton	315
10609	Asphalt Concrete Ty. SM-12.5E (76-22)	Ton	315
10610	Asphalt Concrete Ty. IM-19.0A	Ton	315
10611	Asphalt Concrete Ty. IM-19.0D	Ton	315
10612	Asphalt Conc. Base Cr. Ty. BM-25.0	Ton	315
10613	Asphalt Concrete Ty. BM-37.5	Ton	315
10635	Asphalt Concrete Ty. SM-9.5A	Ton	315
10636	Asphalt Concrete Ty. SM-9.5D	Ton	315
10637	Asphalt Concrete Ty. SM-9.5E (76-22)	Ton	315
10639	Asphalt Concrete Ty. SM-19.0	Ton	315
10642	Asphalt Concrete Ty. BM-25.0A	Ton	315
10643	Asphalt Concrete Ty. BM-25.0D	Ton	315
10650	Stone Matrix Asphalt SMA-9.5(70-22)	Ton	317
10651	Stone Matrix Asphalt SMA-9.5(76-22)	Ton	317
10652	Stone Matrix Asphalt SMA-12.5(70-22)	Ton	317
10653	Stone Matrix Asphalt SMA-12.5(76-22)	Ton	317
10654	Stone Matrix Asphalt SMA-19.0(70-22)	Ton	317
10655	Stone Matrix Asphalt SMA-19.0(76-22)	Ton	317
10701	Liquid Asphalt Coating	Sy	ATTD
12505	Asphalt Concrete Curb Backup Material	Ton	315
13240	Asphalt Concrete Sidewalk	Ton	504
16110	Emul. Asph. Slurry Seal Type A	Sy	ATTD
16120	Emul. Asph. Slurry Seal Type B	Sy	ATTD
16130	Emul. Asph. Slurry Seal Type C	Sy	ATTD
16144	Latex Mod. Emul. Treat. Type B	Ton	ATTD
16145	Latex Mod. Emul. Treat. Type C	Ton	ATTD
16146	Latex Mod. Emul. Treat. Rutfilling	Ton	ATTD
16161	Modified Single Seal	Sy	ATTD
16162	Modified Double Seal	Sy	ATTD
16249	Nontracking Tack Coat	Gal.	ATTD

Commonwealth of Virginia Virginia Department of Transportation Page 3 of 4

16250	Liquid Asphalt Matl. CMS-2 (Mod)	Gal	ATTD
16251	Liquid Asphalt Matl. CMS-2	Gal	ATTD
16252	Liquid Asphalt Matl. CRS-2	Gal	ATTD
16253	Liquid Asphalt Matl. CRS-2H	Gal.	ATTD.
16254	Liquid Asphalt Matl. RC-250	Gal	ATTD
16256	Liquid Asphalt Matl. RC-800	Gal	ATTD
16257	Ns Liquid Asphalt Matl.	Gal	ATTD
16260	Liquid Asphalt Matl. CRS-2L	Gal	ATTD
16325	NS Asphalt Concrete	Ton	N/A
16330	Asphalt Concrete Ty. SM-9.0A	Ton	315
16335	Asphalt Concrete Ty. SM-9.5A	Ton	315
16337	Asph. Conc. Ty. SM-9.5ASL (Spot Level)	Ton	315
16340	Asphalt Concrete Ty. SM-9.5D	Ton	315
16342	Asph. Conc. Ty. SM-9.5DSL (Spot Level)	Ton	315
16345	Asphalt Concrete Ty. SM-9.5E (76-22)	Ton	315
16350	Asphalt Concrete Ty. SM-12.5A	Ton	315
16352	Asph. Con. Ty. SM-12.5ASL (Spot Level)	Ton	315
16355	Asphalt Concrete Ty. SM-12.5D	Ton	315
16357	Asph. Con. Ty. SM-12.5DSL (Spot Level)	Ton	315
16360	Asphalt Concrete Ty. SM-12.5E (76-22)	Ton	315
16365	Asphalt Concrete Ty. IM-19.0A	Ton	315
16370	Asphalt Concrete Ty. IM-19.0D	Ton	315
16373	Asphalt Concrete Ty. IM-19.0A (T)	Ton	315
16374	Asphalt Concrete Ty. IM-19.0D (T)	Ton	315
16377	Asphalt Concrete Ty. BM-37.5	Ton	315
16379	Asphalt Concrete Ty. IM-19.0T	Ton	315
16390	Asphalt Concrete Ty. BM-25.0A	Ton	315
16392	Asphalt Concrete Ty. BM-25.0D	Ton	315
16395	Asphalt Concrete Ty. BM-25.0A (T)	Ton	315
16397	Asphalt Concrete Ty. BM-25.0D (T)	Ton	315
16400	Stone Matrix Asphalt SMA-9.5(70-22)	Ton	ATTD
16401	Stone Matrix Asphalt SMA-9.5(76-22)	Ton	ATTD
16402	Stone Matrix Asphalt SMA-12.5(70-22)	Ton	ATTD
16403	Stone Matrix Asphalt SMA-12.5(76-22)	Ton	ATTD
16404	Stone Matrix Asphalt SMA-19.0(70-22)	Ton	ATTD
16405	Stone Matrix Asphalt SMA-19.0(76-22)	Ton	ATTD
16490	Hot Mix Asphalt Treatment	Ton	ATTD
16500	Surf.Preparation & Restoration Type I	Ton	ATTD
16502	Surf.Preparation & Restoration Type li	Ton	ATTD
16504	Surf.Preparation & Restoration Type lii	Ton	ATTD
67201	NS Asphalt Concrete Overlay	Ton	315
67210	NS Asphalt Concrete	Ton	315
68240	NS Asphalt Concrete	Ton	315

Request for Proposals Part 3 Lump Sum Agreement July 7, 2017

EXHIBIT 6.3 (c) ADJUSTMENT FOR FUEL

VIRGINIA DEPARTMENT OF TRANSPORTATION SPECIAL PROVISION FOR OPTIONAL ADJUSTMENT FOR FUEL DESIGN-BUILD PROJECTS

June 30, 2011 (Revised) November 5, 2012

In the event the Design-Builder elects to seek adjustment for fuel items designated in the Price Proposal/Contract as Price Adjustment Items such items will be subject to price adjustment as set forth herein. Other items will not be adjusted, except as otherwise specified in the contract.

The Design-Builder will submit their monthly application for payment associated with eligible work packages with an adjustment up or down as appropriate for cost changes in fuel used on specific items of work identified in this provision. A master listing of standard items eligible for fuel adjustment is provided website at the following link Department its the on by http://www.virginiadot.org/business/resources/masteroptionalfuelitems.pdf. The listing on the web site also includes the corresponding fuel factor for each item. The fuel usage factor for each item is considered inclusive of all fuel usage.

The amount of adjustment will be computed from the change in the indexes and the on-site fuel use as shown in the Department's master listing of eligible items.

In order to be eligible for fuel adjustment under this provision, the Design-Builder shall clearly identify in within the Schedule of Values those pay items and the associated quantities it chooses to have fuel adjustment applied to in its work packages. Items the Design-Builder claims in its application of payment for fuel adjustments must be properly designated in order to be considered for adjustment. Items not properly designated or left out of the Design-Builder's Schedule of Values will automatically not be considered for adjustment.

The monthly index price to be used in the administration of this provision will be calculated by the Department from the Diesel fuel prices published by the U. S. Department of Energy, Energy Information Administration on highway diesel prices, for the Lower Atlantic region. The monthly index price will be the price for diesel fuel calculated by averaging each of the weekly posted prices for that particular month.

For the purposes of this provision, the base index price will be calculated using the data from the month preceding the receipt of bids. The base index price will be posted by the Department at the beginning of the month for all bids received during that month.

The current index price will be posted by the Department and will be calculated using the data from the month preceding the particular estimate being vouchered for payment.

The current monthly quantity for eligible items of work selected by the Design-Builder for fuel adjustment in its work packages will be multiplied by the appropriate fuel factor to determine the gallons of fuel to be cost adjusted. The amount of adjustment per gallon will be the net difference between the current index price and the base index price. Computation for adjustment will be made as follows:

S = (E - B) QF

Where; S = Monetary amount of the adjustment (plus or minus) B = Base index price Request for Proposals Part 3 Lump Sum Agreement July 7, 2017

E = Current index price Q = Quantity of individual units of work

F = Appropriate fuel factor

Adjustments will not be made for work performed beyond the original contract time limit unless the original time limit has been changed by an executed Work Order.

If new pay items are added to this contract by Work Order and they are listed in the Department's master listing of eligible items, the Work Order must indicate which of these individual items will be fuel adjusted; otherwise, those items will not be fuel adjusted. If applicable, designating which new pay items will be added for fuel adjustment must be determined during development of the Work Order and clearly shown on the Work Order form. The Base Index price on any new eligible pay items added by Work Order will be the Base Index price posted for the month in which bids were received for that particular project. The Current Index price for any new eligible pay items added by Work Order will be the month preceding the estimate on which the Work Order is paid.

When quantities differ between the last monthly application of payment prepared upon final acceptance and the final application of payment, adjustment will be made using the appropriate current index for the period in which that specific item of work was last performed.

In the event any of the base fuel prices in this contract increase more than 100 percent (i.e. fuel prices double), the Department will review each affected item of work and give the Design-Builder written notice if work is to stop on any affected item of work. The Department reserves the right to reduce, eliminate or renegotiate the price for remaining portions of affected items of work.

Any amounts resulting from fuel adjustment will not be included in the total cost of work for determination of progress or for extension of contract time.

X I elect to use this provision

I elect not to use this provision

Date: 9/8/17	
Signature:	
Design-builder: Shirley Contracting Co	., LLC

Vendor No.: S018

4.3.3 - Proposal Guaranty

COMMONWEALTH OF VIRGINIA DEPARTMENT OF TRANSPORTATION PROPOSAL GUARANTY

KNOW ALL MEN BY THESE PRESENTS, THAT WE SHIRLEY CONTRACTING COMPANY, LLC

As

principal, and TRAVELERS CASUALTY AND SURETY COMPANY OF AMERICA Surety, are held and firmly bound unto the Commonwealth of Virginia as obligee, in the amount of FIVE PERCENT OF THE DOLLAR VALUE OF THE BID, lawful money of the United States of America, for the payment of which, well and truly to be made, we bind ourselves, our heirs, executors, administrators, successors and assigns, jointly and severally and firmly by these presents.

SIGNED, sealed and dated this 8TH	Day of	SEPTEMBER	, 20	17
-----------------------------------	--------	-----------	------	----

WHEREAS, the above said principal is herewith submitting its proposal for:

PROJECT NUMBER: CONTRACT ID NUMBER: C00109486DB99 A DESIGN-BUILD PROJECT PARK AND RIDE LOT AT I-66/ROUTE 15 INTERCHANGE (IN NORTHEAST QUADRANT) TOWN OF HAYMARKET AND PRINCE WILLIAM COUNTY, VIRGINIA

NOW, THEREFORE, the condition of the above obligee is such, that if the aforesaid principal shall be awarded the contract upon said proposal and shall within the time specified in the Specifications after the notice of such award enter into a contract and give bond for the faithful performance of the contract, then this obligation shall be null and void; otherwise to remain in full force and effect and the principal and surety will pay unto the obligee the difference in money between the amount of the bid of the said principal and the amount for which the obligee may legally contract with another party to perform the said work if the latter amount be in excess of the former; but in no event shall the liability exceed the penal sum hereof.

SHIRLEY CONTRACTING COMPANY, LLC	TRAVELERS CASUALTY AND SURETY COMPANY OF AMERICA
By. (Officer, Partner or Owner) (Seal)	By: DIANA L. PARKER, (Attorney-in-Fact**) (Seat)
Daniel E. Clymore Vice President	ONE TOWER SQUARE, HARTFORD, CT 06183
(Principal*)	(Address)
By:	By:
(Officer, Partner or Owner) (Seal)	(Surety Company)
(Principal*)	(Attorney-in-Fact**) (Seal)
By:	By:
(Officer, Partner or Owner) (Seal)	(Address)
*Note: If the principal is a <i>joint venture</i> , each party thereof must b	e named and execution made by same hereon. If there is more than

"Note: If the principal is a *joint venture*, each party thereof must be named and execution made by same hereon. If there is more than one surety to the bid bond, each surety must be named and execution shall be made by same hereon. **Electronic Bid Only:** In lieu of completing the above section of the Contract Performance Bond, the Principal shall file an Electronic Bid Bond when bidding electronically. By signing below the Principal is ensuring the identified electronic bid bond has been executed and the Principal and Surety are firmly bound unto the Commonwealth of Virginia under the same conditions of the bid bond as shown above.

Electronic Bid Bond ID#

Company/Bidder Name

Signature and Title

**Attach copy of Power of Attorney

WARNING: THIS POWER OF ATTORNEY IS INVALID WITHOUT THE RED BORDER

This Power of Attorney is granted under and by the authority of the following resolutions adopted by the Boards of Directors of Farmington Casualty Company, Fidelity and Guaranty Insurance Company, Fidelity and Guaranty Insurance Underwriters, Inc., St. Paul Fire and Marine Insurance Company, St. Paul Guardian Insurance Company, St. Paul Mercury Insurance Company, Travelers Casualty and Surety Company, Travelers Casualty and Surety Company of America, and United States Fidelity and Guaranty Company, which resolutions are now in full force and effect, reading as follows:

RESOLVED, that the Chairman, the President, any Vice Chairman, any Executive Vice President, any Senior Vice President, any Vice President, any Second Vice President, the Treasurer, any Assistant Treasurer, the Corporate Secretary or any Assistant Secretary may appoint Attorneys-in-Fact and Agents to act for and on behalf of the Company and may give such appointee such authority as his or her certificate of authority may prescribe to sign with the Company's name and seal with the Company's seal bonds, recognizances, contracts of indemnity, and other writings obligatory in the nature of a bond, recognizance, or conditional undertaking, and any of said officers or the Board of Directors at any time may remove any such appointee and revoke the power given him or her; and it is

FURTHER RESOLVED, that the Chairman, the President, any Vice Chairman, any Executive Vice President, any Senior Vice President or any Vice President may delegate all or any part of the foregoing authority to one or more officers or employees of this Company, provided that each such delegation is in writing and a copy thereof is filed in the office of the Secretary; and it is

FURTHER RESOLVED, that any bond, recognizance, contract of indemnity, or writing obligatory in the nature of a bond, recognizance, or conditional undertaking shall be valid and binding upon the Company when (a) signed by the President, any Vice Chairman, any Executive Vice President, any Senior Vice President or any Vice President, any Second Vice President, the Treasurer, any Assistant Treasurer, the Corporate Secretary or any Assistant Secretary and duly attested and sealed with the Company's seal by a Secretary or Assistant Secretary; or (b) duly executed (under seal, if required) by one or more Attorneys-in-Fact and Agents pursuant to the power prescribed in his or her certificate or their certificates of authority or by one or more Company officers pursuant to a written delegation of authority; and it is

FURTHER RESOLVED, that the signature of each of the following officers: President, any Executive Vice President, any Senior Vice President, any Vice President, any Assistant Vice President, any Secretary, and Assistant Secretary, and the seal of the Company may be affixed by facsimile to any Power of Attorney or to any certificate relating thereto appointing Resident Vice Presidents, Resident Assistant Secretaries or Attorneys-in-Fact for purposes only of executing and attesting bonds and undertakings and other writings obligatory in the nature thereof, and any such Power of Attorney or certificate bearing such facsimile signature or facsimile seal shall be valid and binding upon the Company and any such power so executed and certified by such facsimile signature and facsimile seal shall be valid and binding on the Company in the future with respect to any bond or understanding to which it is attached.

I, Kevin E. Hughes, the undersigned, Assistant Secretary, of Farmington Casualty Company, Fidelity and Guaranty Insurance Company, Fidelity and Guaranty Insurance Underwriters, Inc., St. Paul Fire and Marine Insurance Company, St. Paul Guardian Insurance Company, St. Paul Mercury Insurance Company, Travelers Casualty and Surety Company, Travelers Casualty and Surety Company of America, and United States Fidelity and Guaranty Company do hereby certify that the above and foregoing is a true and correct copy of the Power of Attorney executed by said Companies, which is in full force and effect and has not been revoked.

IN TESTIMONY WHEREOF, I have hereunto set my hand and affixed the seals of said Companies this <u>Rth</u> day of <u>Acptenber</u>, 20 <u>1</u>7

n E. Hughes, Assistant Sec







۰.







To verify the authenticity of this Power of Attorney, call 1-800-421-3880 or contact us at www.travelersbond.com. Please refer to the Attorney-In-Fact number, the above-named individuals and the details of the bond to which the power is attached.



In Witness Whereof, I hereunto set my hand and official seal. My Commission expires the 30th day of June, 2021.



anie C. Jetneau

Marie C. Tetreault, Notary Public

58440-5-16 Printed in U.S.A.

4.3.4 - Sworn Statement Forms

Form C-104 Rev. 7-13-05

COMMONWEALTH OF VIRGINIA DEPARTMENT OF TRANSPORTATION

PROJECT: PR15-076-236

FHWA: STP-5A01(767)

This form must be completed, signed and returned with bid; and failure to do so may result in the rejection of your bid. THE CONTRACTOR SHALL AFFIRM THE FOLLOWING STATEMENT <u>EITHER</u> BY SIGNING THE AFFIDAVIT AND HA VING IT NOTARIZED <u>OR</u> BY SIGNING THE UNSWORN DECLARATION UNDER PENALTY OF PERJURY UNDER THE LAWS OF THE UNITED STATES. A SEPARATE FORM MUST BE SUBMITTED BY EACH PRINCIPAL OF A JOINT VENTURE BID.

STATEMENT. In preparation and submission of this bid, I, the firm, corporation or officers, agents or employees thereof did not, either directly or indirectly, enter into any combination or arrangement with any persons, firm or corporation or enter into any agreement, participate in any collusion, or otherwise take any action in the restraint of free, competitive bidding in violation of the Sherman Act (15 U.S.C. Section 1) or Article 1.1 or Chapter 12 of Title 18.2 (Virginia Governmental Frauds Act), Sections 59.1-9.1 through 59.1-9.17 or Sections 59.1-68.6 through 59.1-68.8 of the Code of Virginia.

AFFIDAVIT

The undersigned is duly authorized by the bidder to make the foregoing statement to be filed with bids submitted on behalf of the bidder for contracts to be let by the Commonwealth Transportation Board.

Signed at Fairfax, VA	this 8th day of September , 20 17
County (City), STATE Shirley Contracting Company, LLC	By: Vice President
(Name of Firm) STATE of Virginia	(Stgnature) Title (print) COUNTY (CITY) of Fairfax
Jessica Palma	To-wit: , a Notary Public in and for the State and
County(City) aforesaid, hereby certify that this	day Daniel E. Clymore
and that such statements are interand correct.	n that he is duly authorized to make the above statements
Subscribed) and sworn to bettore ma this 8th	day of September , 20 17
Notary Public 7710366 My COMM EXPIRES	OR ORN DECLARATION
The undersigned is pully automatic by the b	OR
The undersigned is pully automatic by the b	OR ORN DECLARATION idder to make the foregoing statement to be filed with bids
The undersigned is duly public UNSW	OR ORN DECLARATION idder to make the foregoing statement to be filed with bids to be let by the Commonwealth Transportation Board.

Form C-105 Rev. 7-13-05

COMMONWEALTH OF VIRGINIA DEPARTMENT OF TRANSPORTATION AFFIDAVIT

PROJECT: PR15-076-236

FHWA: STP-5A01(767)

This form must be completed, signed, notarized and returned with bid; and failure to do so, may result in the rejection of your bid. A separate form must be submitted by each principal of a joint venture bid.

1. I, the firm, corporation or officers, agents or employees thereof have neither directly nor indirectly entered into any combination or arrangement with any person, firm or corporation or entered into any agreement, participated in any collusion, or otherwise taken any action in restraint of free competitive bidding in connection with such contract, the effect of which is to prevent competition or increase the cost of construction or maintenance of roads or bridges.

During the preceding twelve months, I (we) have been a member of the following Highway Contractor's Associations, as defined in Section 33.1-336 of the Code of Virginia (1970). (If none, so state).

NAME	Location of Principal Office
VTCA	620 Moorefield Park Drive, Richmond, VA 23236
HCCA	10756B Ambassador Dr., Manassas, VA 20110

2. I (we) have <u>v</u>, have not <u></u>, participated in a previous contract or subcontract subject to the equal opportunity clause, as required by Executive Orders 10925, 11114, or 11246, and that I/We have <u>v</u>, have not <u></u>, filed with the joint Reporting Committee, the Director of the Office of Federal Contract Compliance, a Federal Government contracting or administering agency, or the former President's Committee on Equal Employment Opportunity, all reports due under the applicable filing requirements.

<u>Note:</u> The above certification is required by the Equal Employment Opportunity Regulations of the Secretary of Labor [41 CFR 60-1.7(b)(1)], and must be submitted by bidders and proposed subcontractors only in connection with contracts and subcontracts which are subject to the equal opportunity clause. Contracts and subcontracts which are exempt from the equal opportunity clause are set forth in 41 CFR 60-1.5. (Generally only contract or subcontracts of \$10,000 or under are exempt.)

Currently, Standard Form 100 (EEO-1) is the only report required by the Executive Orders or their implementing regulations.

Proposed prime contractors and subcontractors who have participated in a previous contract or subcontract subject to the Executive Orders and have not filed the required reports should note that 41 CFR 60-1.7(b) (1) prevents the award of contract and subcontract unless such contractor submits a report covering the delinquent period or such other period specified by the Federal Highway Administration or by the Director, Office of Federal Contract Compliance, U.S. Department of Labor.

(Continued)

ORDER NO.: CONTRACT ID. NO.:

Form C-105 page 2

- 3. The bidder certifies to the best of its knowledge and belief, that it and its principals:
 - (a) Are not presently debarred, suspended, proposed for debarment, declared ineligible or voluntarily excluded from covered transactions by any Federal department or agency;
 - (b) Have not within a three year period preceding this proposal been convicted of or had a civil judgement rendered against them for commission of fraud or a criminal offence in connection with obtaining, attempting to obtain, or performing a public (Federal, State or local) transaction or contract under a public transaction; violation of Federal or State antitrust statutes or commission of embezzlement, theft, forgery, bribery, falsification or destruction of records, making false statements, or receiving stolen property;
 - (c) Are not presently indicted for or otherwise criminally or civilly charged by a governmental entity (Federal, State or local) with commission of any of the offenses enumerated above; and
 - (d) Where the bidders is unable to certify to any of the statements in this certification, the bidder shall show an explanation below.

Explanations will not necessarily result in denial of award, but will be considered in determining bidder responsibility. For any explanation noted, indicate below to whom it applies, initiating agency, and dates of action. Providing false information may result in federal criminal prosecution or administration sanctions. The bidder shall provide immediate written notice to the Department if at any time the bidder learns that its certification was erroneous when submitted or has become erroneous by reason of change circumstances.

The undersigned is duly authorized by the bidder to make the foregoing statements to be filed with bids submitted on behalf of the bidder for contracts to be let by the Commonwealth Transportation Board.

Signed at Fairfax, VA County (City), STATE Shirley Contracting Company, LLC (Name of Firm) STATE of Virginia	(Signature) Title (print) COUNTY (CITY) of Fairfax
Jessica Palma	o-wit: , a Notary Public in and for the State and
County(City) aforesaid, hereby certify that this day	Daniel E. Clymore
personally appeared before me and made oath that he and that such statements are true and correct.	e is duly authorized to make the above statements
Subscribed and sworn to before me this 8th	day of September , 20 17
	My Commission expires 11/30/2020
Notary Public Pu	