PWA TEMPLATE REVISIONS



Presentation Agenda

- Overview
- Details
- Change Management
- Tips
- Resources



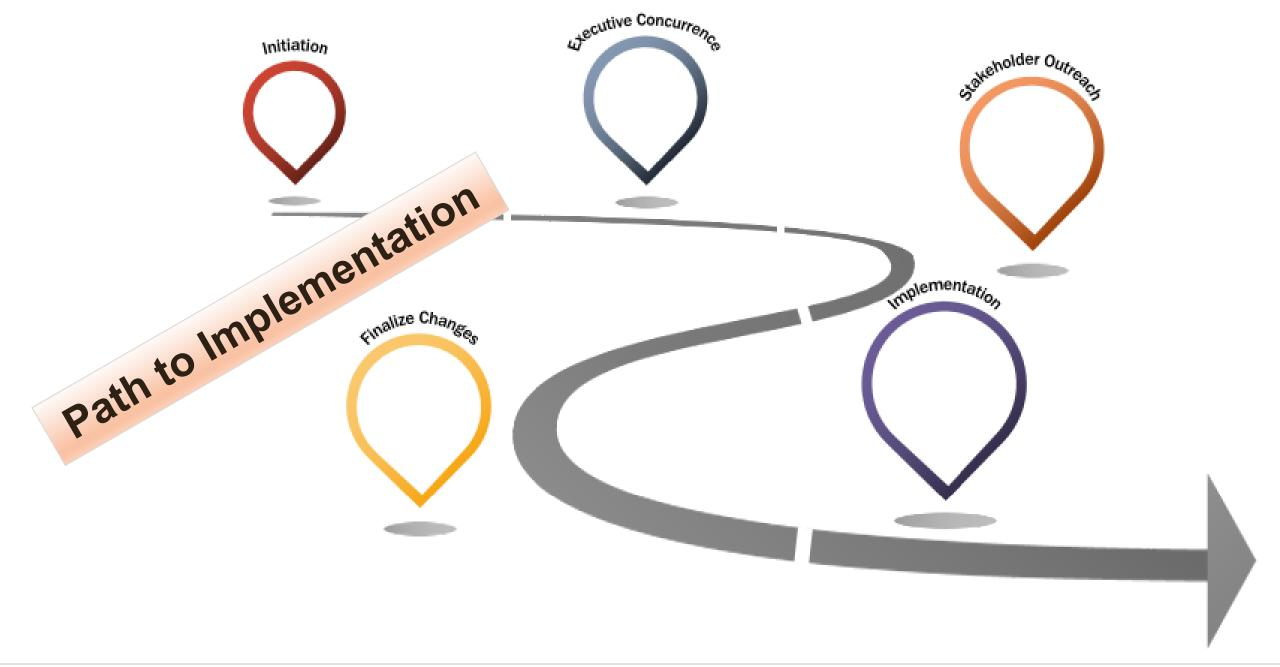
Questions we will answer...



- WHY did PMO do this?
- HOW did we do approach the revisions?
- WHAT changed?
- WHEN is it effective?
- WHO should care?
- WHERE to go for more information?

Overview








Initiation

PMO Initiated this effort that was incorporated into Commissioner's Business Plan

Goals

- 1. Revise PWA templates
- 2. Clarify policies and procedures
- 3. Implement changes prior to next SYIP projects entering system (Spring 2020)









Ground-breaking Data Analysis

- Partnered with UVA to conduct unprecedented, comprehensive data analysis
- Considered only UPC's after November 2015 (when existing 54 templates were implemented)
- Thoroughly cleansed data set for 75th percentile calculations
- 4,978 projects, 122,020 tasks



Guiding Principles with Executive Concurrence

1. Balanced driving Project Development with current realities

2. Based task durations on actual historic durations (75th percentile), proofed with Common Sense

3. Extended Local templates to match VDOT

Overarching Goal
Improve accuracy of the SYIP



Extensive Stakeholder Outreach

Many months long effort where PMO worked with...

- Local Assistance Division
- Local Assistance Division Working Group
- Local Assistance Division Locality Stakeholder Group
- Other VDOT Divisions
- VDOT Communities of Practice
- VDOT Program Investment Managers (PIMs)
- VDOT District Project Development Engineers (DPDEs)



Final Changes

During Stakeholder Outreach, our goals were to...



Allowed us to further refine PWA templates to meet established goals







Details

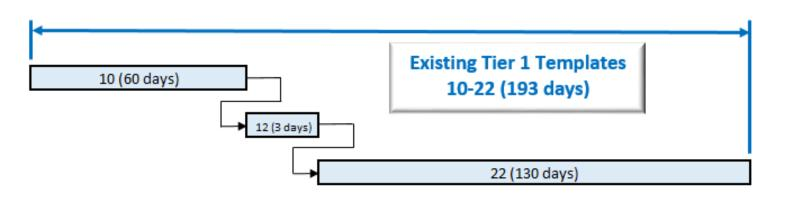


What is PWA (Project Web Application)?

- Server based, enterprise wide scheduling application
- MS Project schedules dynamic and logic based
- All VDOT and Locally administered projects have a PWA schedule
- PWA is the source of all project dates in all VDOT systems
- PWA dates drive the SYIP
- PWA schedule is THE project schedule
- All projects use an project template



LAP Templates Initial Baseline (1) Details



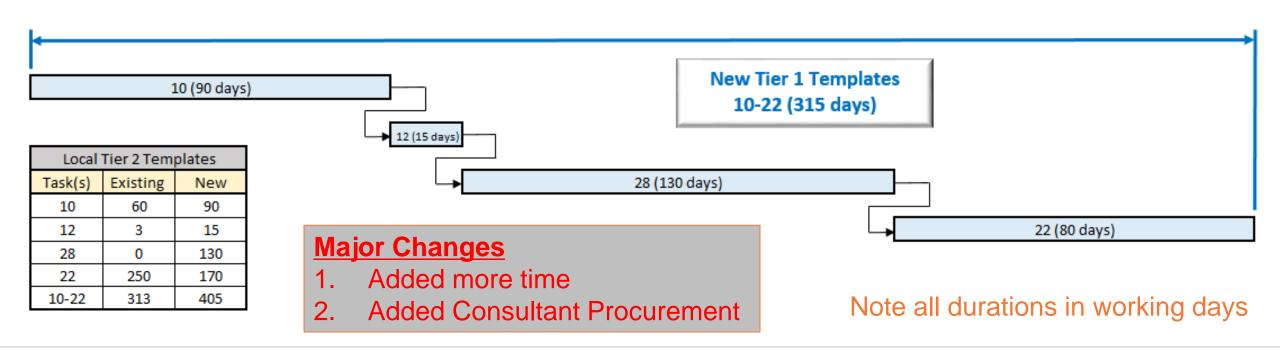
Task Key

Task 10 = Project Agreement

Task 12 = PE Authorization

Task 28 = Consultant Procurement

Task 22 = Scoping



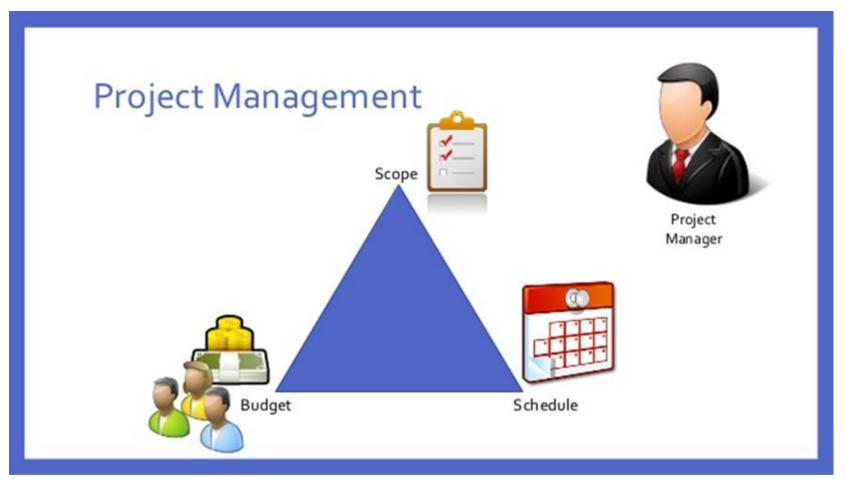


Extended Local Templates to match VDOT time spans

	Tier 1				Tier 2			
Task Spans	VDOT		Local		VDOT		Local	
	Existing	New	Existing	New	Existing	New	Existing	New
Scoping Phase - Local Projects Agreement (10) to Scoping (22)	n/a	n/a	193	315	n/a	n/a	313	405
Scoping Phase PE Authorization (12) to Scoping (22)	237	225	133	225	293	315	253	315
Total Project Development PE Authorization (12 End) to Award (84 End)	1070	843	623	843	1162	1177	806	1177
NOTE: All durations in working days								

Change Management







Project Manager's and Project Coordinator's main job is to control this triple constraint



Threats to Budget, Scope, and Schedule

- Political indecision
- ☐ Changing priorities, objectives, and success criteria
- □ Inexperience / lack of knowledge and skills
- □ Bureaucratic inertia
- Staff turnover
- ☐ Stakeholder involvement
- Unanticipated and/or Unaccounted Risks



Risk Response Strategies

Acceptable Options

- 1. Escalate
- 2. Avoid
- 3. Transfer
- 4. Mitigate
- 5. Accept





New Guidance PMO-22.0

Read this



Project Management Procedure

SUBJECT:	NUMBER:		
CHANGE MANAGEMENT	PMO-22.0		
(SCOPE, SCHEDULE, AND BUDGET)			
RESPONSIBILITY:	EFFECTIVE DATE:		
PROJECT MANAGER/PROJECT COORDINATOR	April 7, 2020		
	SUPERSEDES:		
	n/a		
STATE LOCATION AND DESIGN ENGINEER APPROVAL	Susan H Keen 2020.04.07 14:49:09-04'00'		
St	ate Location and Design Engineer		

The budget, scope, and schedule of any project are inherently interdependent. Before changing any one of these three project components, impacts to the other two should be carefully considered. This document outlines Change Management procedures for when a project's budget, scope, or schedule adjusts. Dashboard business rules describe how it measures the status of active projects to evaluate performance.

GENERAL INFORMATION

Scope

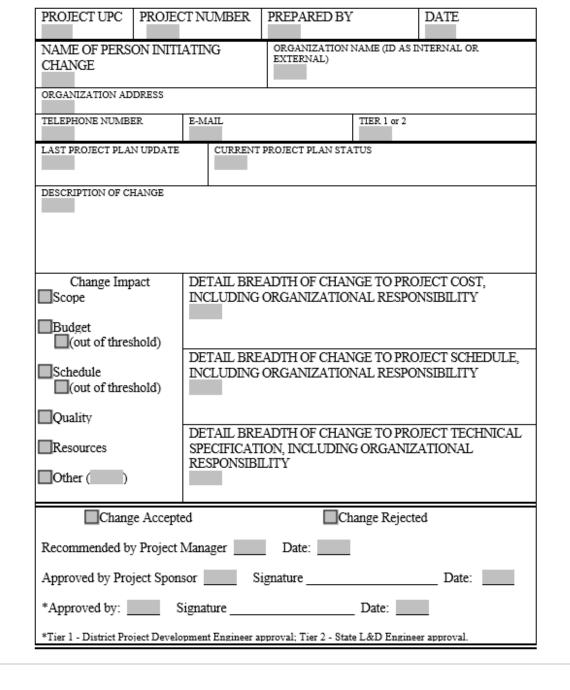
Scoping is a process that defines the project's purpose and need, along with the proposed solution. Additionally, project specific risks should be qualitatively evaluated and then quantitatively reflected in a revised schedule and estimate that become the Schedule and Budget Baselines to which project performance



VDOT PM-102 Change Control Form

Use this form!

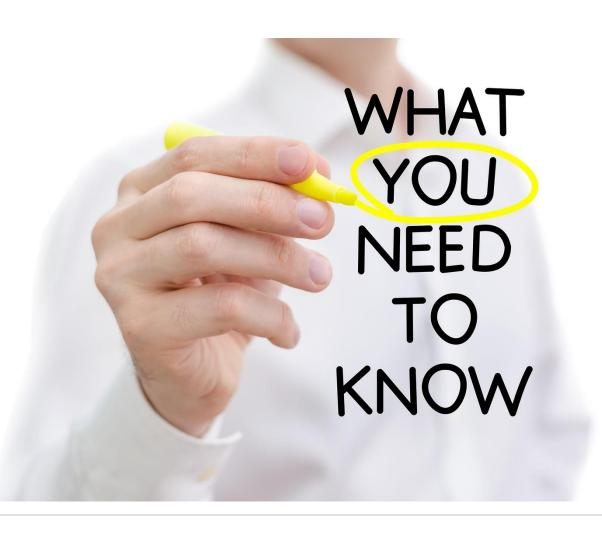
It protects
everyone,
especially PM
and PC





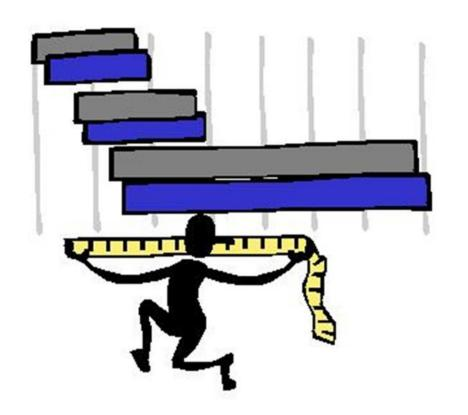
7 Things to know about Dashboard

- 1. Local Projects are on it
- 2. Dashboard metrics matters
- 3. PWA is where Schedules live
- 4. PWA is THE Project Schedule
- 5. PCES is where Estimates live
- 6. Baselines Scoping
- 7. Which Tasks are Tracked





What are Project Baselines?



A baseline is a snapshot of the schedule that is frozen at specific time or event.

Actual dates are compared to baselines to evaluate performance as the project progresses.



Important PWA Baselines

Initial Baseline (a.k.a. Baseline 1)

- Captured at project initiation
- Is the Template schedule

Scoping Baseline (a.k.a. Baseline 2)

- Captured at close of Scoping
- Estimate and downstream Schedule should be adjusted (prior to close of Scoping) to account for project specific challenges or opportunities



Which Tasks are Tracked on Dashboard



Initial Scoping

PWA Task Number – Description

- 10 Project Agreement
- 12 Authorize PE
- 22 Project Scoping
- 47 Approve Willingness
- 49 Adopt Location/Design
- 52 Authorize RW and UT Funds
- 69 Acquire RW
- 70 Obtain Environmental Permits
- 67U Utility Relocation by Others
- 80 Advertise Project
- 84 Award Contract

Reference

VDOT PMO Task and Scheduling Guide



Dashboard Tasks on Local Templates

Task Number	Task Description	In Local Templates
10	Project Agreement	Yes
12	Authorize PE	Yes
22	Project Scoping	Yes
47	Approve Willingness	No
49	Adopt Location/Design	No
52	Authorize RW	Yes
69	Obtain RW	Yes
70	Obtain Env Permits	Yes
67U	Utility Relocation by others	No
80	Advertise Project	Yes
84	Award Contract	Yes

VDOT Districts can add additional tasks into a project, if desired



How can you change a project's baselines?

 Criteria and Procedures detailed in PMO-22.0 Change Management Procedure

 Work closely with VDOT staff to evaluate your situation

 All rebaseline requests need to be submitted by VDOT District Project Development Engineer (DPDE) to PMO Director



Tips



- Cooperative partnership between Localities and VDOT Project Coordinator is essential to project success
- PM / PC job is to run project within PM Iron Triangle (Budget, Scope, and Schedule)...you can't do this if you don't actively practice appropriate Change Management

Identify and promptly address project risks

 Utilize PM-102 (or local equivalent) to document and control Change Management



The Importance of Scoping (Task 22)



- Ensure project is properly scoped
- Approved PM-100 (or Local Scoping Report) basis for Change Management
- Closing Scoping (Task 22) sets Schedule and Estimate baselines that remain through Award
 - Make sure Project Schedule is as desired
 - Make sure Project Estimate is uploaded and recommended into PCES – System within fourteen (14) days

Resources



Resources





District Resources

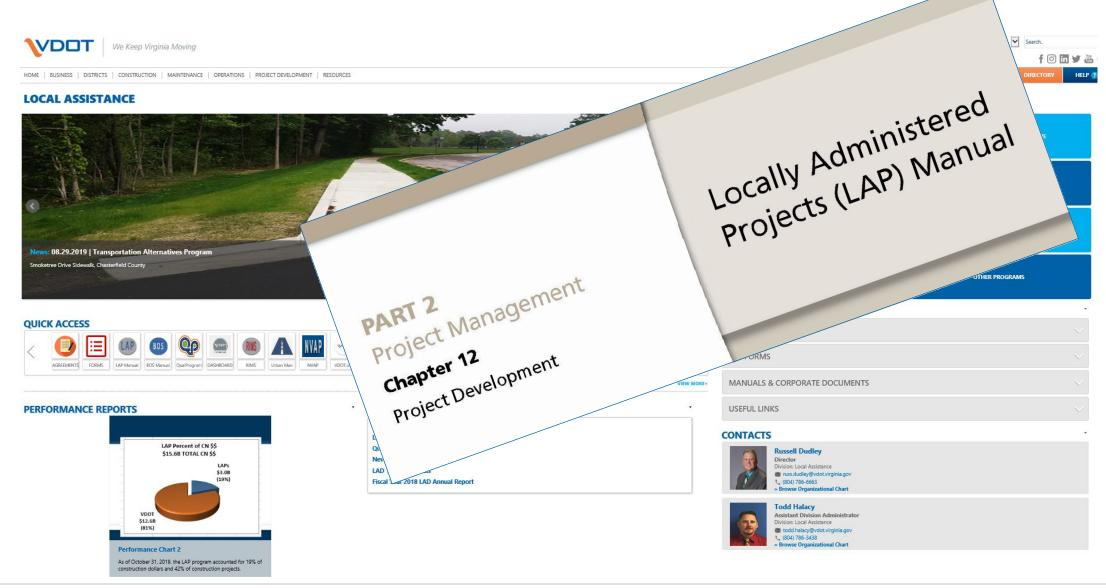
Project Coordinators – critical relationship for Localities

- Project Managers
- PWA District Schedulers
- Programming Investment Manager (PIM)
- District Project Development Engineer (DPDE)





Local Assistance Division





Project Management Office – webpage

Project Management Office

The Project Management Office is responsible for providing technical project management and engineering support to project managers for preliminary engineering projects in VDOT's Six Year Improvement Program (SYIP). We focus on people, processes and tools, defining and maintaining best management practices through policies and procedures, tools and techniques, and relevant project management training.

Rob Tieman, PE, PMP
Director, Project Management Office
Location and Design Division
1401 E. Broad Street, Richmond, VA 23219
Robert.Tieman@VDOT.Virginia.gov
804-786-5869

Devin Robertson, PE
Assistant Director, Project Management Office
Devin.Robertson@VDOT.Virginia.gov
804-786-8678

Matthew N. Swanson, PMP Project Management Engineer Matt.Swanson@VDOT.Virginia.gov 804-225-3936



Information You Can Use

- Electronic Plan Submission Process Flow Chart
- PMO Forms
- PMO Instructional and Informational Memoranda
- Project Development Process
- Project Development Schedule Templates
- Project Management Institute
- Project Management Policy Links
- Project Tasks and Scheduling Guide





Info Center

Home > Info > VDOT's Extranet Forms Database

Travel Center

Newsroom

Info Center

Business Center

Programs

Projects and Studies

About VDOT

Jobs

Site Map



VDOT Online Forms

Perform a new search

Click the name of any document listed below to open that document

1.) Automated PM Forms

Information for accessing PM-104, PM-105, PM-120, PM-130, PM-131 & PM-150 in iPM. (321927 bytes)

2.) PM-100 Scoping Report

Rev. 10/24/19 Documentation of Project Scope (64817 bytes)

.) PM-102 Project Change Control

Rev. 10/24/19 Used to document changes to Scope, Cost, and Schedule after the project had been scoped. (58202 bytes)



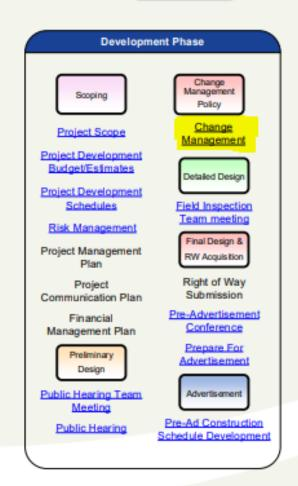


Project Management Policy

Project Life Cycle Processes Flowchart

Department Policy Memorandum Project Management Policy

PMO Website "Project Management Policy" link



Construction Budget Development & Management

Post Award Construction Schedule Management

Pre Construction Conference

Formal Partnering Meetings

Progress Meetings

Closeout Phase Project Closeout Requirements Project Management Requirement Matrix Reference

